

VISA APPLICATION GUIDE

Guide to completing the online 'Student' visa application form to apply for entry clearance from outside the UK.

Disclaimer: This document was last updated in January 2024. It is important to note that the application format and how questions are phrased can be altered or changed by the UKVI at any time. This document should be used as a guide for understanding the application process, and it addresses any questions, which are frequently asked by our students applying for their student visa. Please be aware that the order of questions on the application form can change or new questions may be added by the UKVI in the future. It you notice anything significantly different on the application form, which is not in this guide then please <u>inform us</u>.

This guide is for students who are completing their visa application from outside the UK for studying at the University of Sheffield. Please read through our <u>webpages on the Student Route</u> for information on this immigration category.

You will need to have received a CAS from the University of Sheffield prior to starting your visa application. Please ensure the information on your CAS is accurate before proceeding.

You must apply either:

- in your country of nationality, or
- in the country in which you are living (this means a country where you are there lawfully for a reason other than a short-term visit).

It is very important to answer all the questions honestly and accurately according to your situation and personal circumstances.

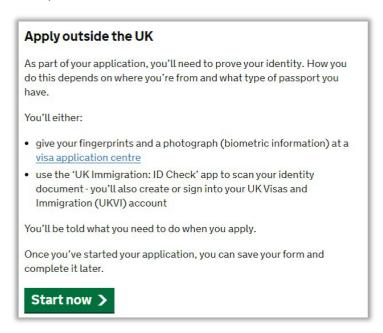
There is also some guidance and further information within the form to help you understand the questions.

You can select > Show and edit answers to review and amend questions you have already answered.

Application Form & Registering an account

To apply for a Student visa you will need to visit - https://www.gov.uk/student-visa/apply

Once you have read the information on this page under '**Apply**' section, click the '**Start now**' link (as shown below)



Are you intending to live in one of the Crown Dependencies of the United Kingdom?

Answer NO to this question unless you are planning to live in Jersey, Guernsey or the Isle of Man.

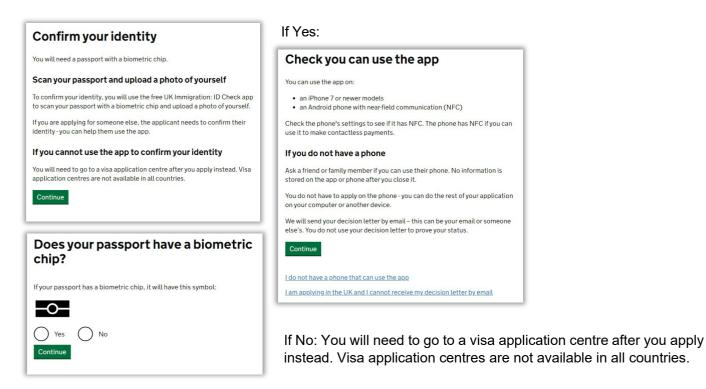
Are you intending to live in one of the Crown Dependencies of the United Kingdom?
The Crown Dependencies are Jersey, Guernsey and the Isle of Man
Yes No
Continue

Do you have a current EU, EEA or Swiss passport?

Answer this question as applicable.



If you have a current EU, EEA or Swiss passport, you will be taken through a number of screens to identify if you can use the free UK Immigration: ID Check app to scan your passport with a biometric chip and upload a photo of yourself.



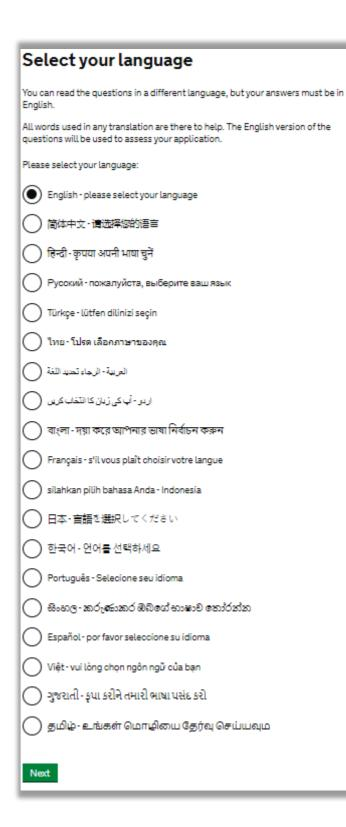
Confirm your visa type

Select "Student". If you are applying for another visa type, the rest of this guide will not be applicable to you.



Select your language

You can read the questions in a different language, but your answers must be in English.



Select a country to provide your biometrics

Enter the country in which you are making your application and wish to provide your biometrics.

Select a country to provide your biometrics
To complete your application, you must make arrangements to provide your biometrics (fingerprints and facial photograph) with our commercial partner, which may involve attending one of their centres. You will be able to see the options available to you after you have completed your application and continue to our commercial partner's website.
Enter the country in which you are making your application and wish to provide your biometrics
Afghanistan
Aland Islands
Albania
Algeria
American Samoa
Andorra
Angola
Anguilla
Antigua and Barbuda
Argentina
Can I enter any country?
Next

Check available biometric enrolment locations

Read the information carefully and select the option appropriate to your circumstances.

Check available biometric enrolment locations

The continued international effort to limit the impact of the coronavirus (COVID-19) pandemic has
resulted in the disruption of services at some of the UK's visa application centres. To check the
availability of services at your preferred application centre you can find more information by visiting the
website of our commercial partner <u>VFS Global</u> who operates our centres around the world.

You must <u>check the available biometric enrolment locations</u> for your country of application. You will not be able to change your country of application after you have submitted your application.

If you have entered a country where no biometric enrolment location is available, then you will be redirected to another country. If it is difficult for you to travel to the redirected country, then you can <u>change the country where your will be</u> <u>providing your biometrics</u>.

China

Change the country where your will be providing your biometrics

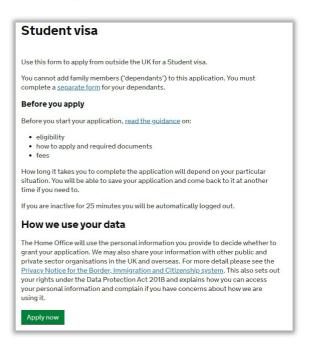
I have checked <u>available biometric enrolment locations</u> and can travel to a location in my selected country. If no location is available in that country, then I confirm that I can travel to a location in the redirected country.

) I am unable to travel to a location in my selected country or, as there is no location available, to the redirected country.



On the next page, read the information carefully and scroll down to the bottom of the page.

Click 'Apply now'

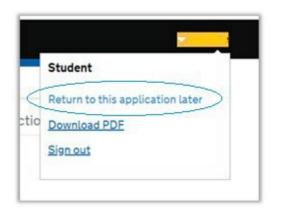


You will now need to register your email address. You should use an email address that you check regularly. Please create a secure and memorable password that you will be able to remember because you will need this to log back in to your application.

You will be requested to verify your email address in order to continue your application. You will receive an email from noreply@visas-immigration.service.gov.uk, click on <u>Verify Email</u> and enter your password to continue your application.



You do not need to complete all your questions in one session. If you prefer, you can return to your application at a later date. Please see the screenshots below on how to save your application in order to return to it later.

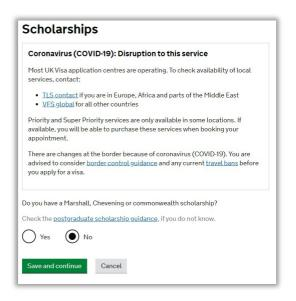


	turn to your application.
https://visas-immigrati d5	on.service.gov.uk/resume/**?~>*0*>*?~0 *000 -0}-
Email this link	Return to your application
to @sheffield	
You must return to your your privacy.	application within 10 weeks, or it will be deleted to protect
	t-completed application (PDE)
n Download your par	t-completed application (PDF)
-	t-completed application (PDF)

You will also be asked to provide a telephone number. Again, please use a telephone number which you can access in case UKVI need to speak to you about your application.

Scholarships

Select "No" unless you have a Marshall, Chevening or commonwealth scholarship. You should also select "No" if you have a scholarship not listed above.



2. Application

Your Confirmation of Acceptance for Studies (CAS)

Your CAS is provided to you by the University of Sheffield. When you select "Yes", you will be asked to insert your CAS reference number.

Your Confirmation of Acceptance for Studies
Coronavirus (COVID-19): Disruption to this service
Most UK Visa Application Centres have resumed services where local restrictions allow. To check availability of local services, contact:
 <u>TLS contact</u> if you are in Europe, Africa and parts of the Middle East <u>VFS global</u> for all other countries
Priority and Super Priority services are only available in some locations. If available, you will be able to purchase these services when booking your appointment.
There are changes at the border because of coronavirus (COVID-19). You are advised to consider <u>border control guidance</u> and any current <u>travel bans</u> before you apply for a visa.
If you are applying for a visitor visa from a country where travel to the UK is suspended, your application decision may be delayed. Check <u>here</u> for further details.
Do you have a Confirmation of Acceptance for Studies (CAS) number?
Yes No
Confirmation of Acceptance for Studies reference number
Save and continue

Your name

• Enter your name, as shown in your current passport or travel document. (Required)

Enter your name as shown in your passport. If your CAS does not reflect the same information as your passport, you must update your CAS.

Please note that middle name (if you have one) should also be included. There is not a specific field to enter the middle name so you will need to include it in the 'Given name(s)' field.

Any other names

If you are known by any other names, please select **YES** and provide the details.

Your sex and relationship status

- What is your sex, as shown in your passport or travel document?
- What is your relationship status?

Your address

Please provide the address where you currently live. You will also be asked if the address you provide is your correspondence address. If your answer is "Yes" you do not need to provide a further address. However, if you prefer to receive post at another address, select "No" and provide your correspondence address.

Your address
Coronavirus (COVID-19): Disruption to this service
Most UK Visa Application Centres have resumed services where local restrictions allow. To check availability of local services, contact:
<u>TLS contact</u> if you are in Europe, Africa and parts of the Middle East <u>VFS global</u> for all other countries
Priority and Super Priority services are only available in some locations. If available, you will be able to purchase these services when booking your appointment.
There are changes at the border because of coronavirus (COVID-19). You are advised to consider <u>border control quidance</u> and any current <u>travel bans</u> before you apply for a visa.
If you are applying for a visitor visa from a country where travel to the UK is suspended, your application decision may be delayed. Check <u>here</u> for further details.
Address
Town/City
Province/Region/State
Postal code (if applicable)
Country
Is this address also your correspondence address?
We may use this address to contact you about your application, including after it has been decided.
Ves No
Save and continue

You will need to specify how long you have lived at the address provided along with the ownership status of your home.

About this property
Coronavirus (COVID-19): Disruption to this service
Most UK Visa Application Centres have resumed services where local restrictions allow. To check availability of local services, contact:
<u>TLS contact</u> if you are in Europe, Africa and parts of the Middle East <u>VFS global</u> for all other countries
Priority and Super Priority services are only available in some locations. If available, you will be able to purchase these services when booking your appointment.
There are changes at the border because of coronavirus (COVID-19). You are advised to consider <u>border control quidance</u> and any current <u>travel bans</u> before you apply for a visa.
If you are applying for a visitor visa from a country where travel to the UK is suspended, your application decision may be delayed. Check <u>here</u> for further details.
How long have you lived at this address?
Select a unit of time and enter a value
What is the ownership status of your home?
O I own it
Irentit
Other
Save and continue

Your passport

- Passport number
- Issuing authority (on your passport this could also be referred to as 'country of issue' or 'place of issue')
- Issue date
- Expiry date

Use your current passport to complete this section and confirm that you can provide your passport. If you cannot supply your current and valid passport as part of your application then please <u>contact us</u> for assistance.

Please note that your passport only needs to be valid at the time of your visa application and when you intend to travel to the UK. You do not need to have a minimum amount of validity on your passport to apply for a visa.

Your identity card

Please provide the details if you have an identity card from your home country.

Please note that your identity card (if you have one) will not be required for the visa application, unless you do not have a passport. If you do not have your identity card or details with you then you can answer **NO** to this question.

- Do you have a valid national identity card?
- National identity card number
- Issuing authority
- Issue date (if applicable)
- Expiry date (if applicable)

Your nationality, country and date of birth

- Country of nationality
- Country of birth
- Place of birth
- Date of birth

Please enter the details as shown in your passport.

Your other nationalities

• Do you currently hold, or have you ever held, any other nationality or citizenship?

Select **YES** if you hold any other nationality and provide information, as required.

Your immigration status

You will only see this page if you are currently living in a country where you are not a national of.

Choose between:

- I have a temporary visa (include expiry date)
- I am a permanent resident (include date you became a permanent resident)
- I do not have a visa and I am not a permanent resident (you will need to include further information about your circumstances).

Previous evidence of English language ability

• Have you provided evidence of your English language ability in a previous application?

If you have previously obtained a Student visa, and provided evidence of your English language ability, select "Yes". If not, select "No".

Spoken language preference

If UKVI need to speak to you about your application, you can choose a language in which they communicate with you. Please note that you may still be required to speak in English.

English qualification from a UK school

If you have never studied in the UK, select "No". If you have, you must provide your exam certificate. You can use a GCSE, A Level, National 4 or 5, Higher, or Advanced Higher qualification.

English language assessment

The University of Sheffield is a higher education provider with a track record of compliance. Select "Yes".

English language assessn	nent
Coronavirus (COVID-19): Disruption to	this service
Most UK Visa Application Centres have resumed restrictions allow. To check availability of local s	
 <u>TLS contact</u> if you are in Europe, Africa and <u>VFS global</u> for all other countries 	parts of the Middle East
Priority and Super Priority services are only avai available, you will be able to purchase these ser appointment.	
There are changes at the border because of core advised to consider <u>border control quidance</u> and you apply for a visa.	
If you are applying for a visitor visa from a countr suspended, your application decision may be de details.	-
Are you coming to the UK to study at a higher educ of compliance?	cation provider with a track record
See the Register of Student sponsors to confirm w Provider has a track record of compliance. A Highe	er Education Provider with a track
record of compliance will have the status 'Student	: Sponsor - Track Record'.
Does your Confirmation of Acceptance for Stud that your English language ability was assessed are a 'gifted' student?	
Yes No	English language qualification
	Is SELT required?
Save and continue	Reason not required:
	English language level attained:

If you are a continuing student, your CAS may show this instead:

Your English Language Qualification	ons	
Is SELT Required	No	
Reason SELT is not required	Migrant has met required English level in a previous successful visa application	- 1

In either case, you can select "Yes" as your CAS indicates that your English language ability was assessed by the University.

Partners and dependants

Depending on the answer you provided about your relationship status, the next question will either ask you about your partner or if there is anyone financially dependent on you.

Your current partner		About your dependant
Coronavirus (COVID-19): Disruption to this service		Coronavirus (COVID-19): Disruption to this service
Most UK Visa Application Centres have resumed services where local restrictions allow. To check availability of local services, contact:		Most UK Visa Application Centres have resumed services where local restrictions allow. To check availability of local services, contact:
<u>TLS contact</u> if you are in Europe, Africa and parts of the Middle East <u>VFS global</u> for all other countries		<u>TLS contact</u> if you are in Europe, Africa and parts of the Middle East <u>VFS global</u> for all other countries
Priority and Super Priority services are only available in some locations. If available, you will be able to purchase these services when booking your appointment.		Priority and Super Priority services are only available in some locations. If available, you will be able to purchase these services when booking your appointment.
There are changes at the border because of coronavirus (COVID-19). You are advised to consider <u>border control quidance</u> and any current <u>travel bans</u> before you apply for a visa.		There are changes at the border because of coronavirus (COVID-19). You are advised to consider <u>border control quidance</u> and any current <u>travel bans</u> before you apply for a visa.
If you are applying for a visitor visa from a country where travel to the UK is suspended, your application decision may be delayed. Check <u>here</u> for further details.		If you are applying for a visitor visa from a country where travel to the UK is suspended, your application decision may be delayed. Check <u>here</u> for further details.
Use your partner's passport or travel document, if they have one, to complete this section	Or	You should use your dependant's passport, if they have one, to complete this section.
Given names	0.	What is this person's relationship to you?
Family name		Given names
Date of birth		Family name
Enter date in the format DD MM YYYY		
Day Month Year		Date of birth
		Enter date in the format DD MM YYYY
		Day Month Year
Country of nationality		
Do they currently live with you?		Does this person currently live with you?
Yes No		Yes No
Will they be travelling with you to the UK?		Is this person travelling with you to the UK?
Yes No		Yes No
Save and continue		Save and continue Cancel

If your partner and / or dependants will be travelling with you to live in the UK, you must ensure they meet the <u>criteria</u> to do so. They will need to apply separately after you have submitted your visa application. You can find more information on our <u>dependants webpage</u>.

Give details about your first parent

- What is this person's relationship to you?
- Given names
- Family name
- Date of birth
- Country of Nationality
- Have they always had the same nationality?

Complete the details using one of your parent's details. It does not matter which one you choose first.

If you do not know their details then click '**What if I do not have my parent's details?**' It will give you a free text box where you can explain why you do not have their details.

Give details about your second parent

Complete the details using one of your parent's details. If you do not know their details then click '**What if I do not have my parent's details?**' It will give you a free text box where you can explain why you do not have their details.

Family who live in the UK

If you have family in the UK, select "Yes". You will be asked to provide further information on the next page.

If not, select "No".

Travelling as part of an organised group

Select "Yes" if you are travelling as part of a travel company, sports, work or study group. If not, select "No".

Travelling with another person

Select "Yes" if you will be travelling to the UK with someone who is not your partner or dependant. You will need to provide the details of only one of your travel companions, even if you are travelling with more than one person. If not, select "Yes".

Where will you stay in the UK

If you have already arranged accommodation for when you arrive in the UK, select "Yes" and you will be provided with the opportunity to enter your accommodation's address.

If you have not yet applied for your accommodation, select "No". On the next page, you will be asked to provide your accommodation plans. An example of your accommodation plans could be "I plan on staying in a hotel when I arrive in the UK. During this time, I will search for appropriate accommodation for my needs". Please provide as much detail of your plans as you can.

You do not need to have your accommodation confirmed to apply for your visa.

UK travel history

Select "Yes" if you have travelled to the UK in the past **10 years**. You will then be asked to enter the number of times you have been to the UK.

Select "No" if you have not travelled to the UK in the past **10 years**.

Please declare every trip to the best of your ability. If you cannot remember the details of a particular trip (eg. dates) you can use the free text box at the end of the application form to explain this.

UK visa applications

Select "Yes" if you have been issued a UK visa in the past **10 years**. You will then be asked when your last visa was issued.

Select "No" if you have not been issued a UK visa in the past 10 years.

Travel to Australia, Canada, New Zealand, USA, Switzerland or the European Economic Area

If you have travelled to the above countries in the past **10 years**, select the appropriate option. You will then be asked to provide details of your most recent travel.

If you have not, select "Zero".

If you are unsure of which countries are part of the European Economic Area, you can click on the link provided which will list the countries for you.

Please declare every trip to the best of your ability. If you cannot remember the details of a particular trip (eg. dates) you can use the free text box at the end of the application form to explain this.

World travel

If you have travelled to any other country in the past **10 years**, select "Yes". You will then be asked to provide details of your most recent travel.

If you have not, select "No".

Please declare every trip to the best of your ability. If you cannot remember the details of a particular trip (eg. dates) you can use the free text box at the end of the application form to explain this.

Your planned travel information

Please enter the date you plan to arrive in the UK. Don't worry if your travel date ends up being a few days before or after the date you have provided, as long as you travel during the validity of your visa vignette.

Immigration history

For either the UK or any other country, have you ever been:

- Refused a visa
- Refused entry at the border
- Refused permission to stay or remain
- Refused asylum
- Deported
- Removed
- Required to leave
- Excluded or banned from entry

Please answer this section accurately and provide details as required. If you have not been subject to any of the actions listed above then select "No". If you have then select "Yes" and answer the questions that follow. **Please note that it is important to declare any previous refusals.** Failure to declare any previous refusals could lead to refusal on deception, which would carry a 10 year entry clearance ban.

Breach of UK immigration law

Have you ever:

- entered the UK illegally
- remained in the UK beyond the validity of your visa or permission to stay
- breached the conditions of your leave, for example, worked without permission or received public funds when you did not have permission
- given false information when applying for a visa, leave to enter, or leave to remain
- breached UK immigration law in any other way

Please answer this section accurately and provide details as required. If you have not been subject to any of the actions listed above then select "No". Please <u>contact us</u> if you need to answer "Yes".

Convictions and other penalties

At any time have you ever had any of the following, in the UK or in another country?

Only select one answer at a time. If you need to give more than one answer, you can do so on another page.

- A criminal conviction
- A penalty for a driving offence, for example disqualification for speeding or no motor insurance
- An arrest or charge for which you are currently on, or awaiting trial
- A caution, warning, reprimand or other penalty
- A civil court judgment against you, for example for non payment of debt, bankruptcy proceedings or anti-social behaviour
- A civil penalty issued under UK immigration law
- No, I have never had any of these

Please read this question carefully and answer accurately. If you are unsure whether your issue is defined as a 'conviction' or 'penalty' it is safer to declare it here, making it clear to UKVI that you are not trying to hide anything.

War crimes

You must read all of the information on this page before answering.

• In either peace or war time have you ever been involved in, or suspected of involvement in, war crimes, crimes against humanity, or genocide?

Please answer this section accurately. There is guidance available in the section to help with understanding of war crimes.

Terrorist activities, organisations and views

You must read all of the information on this page before answering.

- Have you ever been involved in, supported or encouraged terrorist activities in any country?
- Have you ever been a member of, or given support to, an organisation which has been concerned in terrorism?
- Have you, by any means or medium, expressed views that justify or glorify terrorist violence or that may encourage others to commit terrorist or other serious criminal acts?

Please answer this section accurately. There is guidance available in the section to help with understanding of terrorist activities, organisations and views.

Extremist organisations and views

You must read all of the information on this page before answering.

- Have you ever been a member of, or given support to, an organisation which is or has been concerned with extremism?
- Have you, by any means or medium, expressed any extremist views?

Please answer this section accurately. There is guidance available in the section to help with understanding of extremist organisations and views.

Person of good character

- Have you, as a part of your employment or otherwise, undertaken paid or unpaid activity on behalf of a non-UK government which you know to be dangerous to the interests or national security of the UK or its allies?
- Have you ever engaged in any other activities which might indicate that you may not be considered to be a person of good character?
- Is there any other information about your character or behaviour which you would like to make us aware of?

Please answer this section correctly. If you select YES for any of the questions, you will have to provide further details.

Your employment history

If you have worked for any of the types of organisations listed, select the appropriate one. You will be asked to provide further information.

If not, select "I have not worked in any of the jobs listed above.

Sponsor licence number and address

- What is your sponsor licence number?
 EGTNN8XR7
- Sponsor's address

The University of Sheffield

Western Bank

Sheffield

S10 2TN

What is your sponsor licence number?	
EGTNN8XR7]
Sponsor's address	
The University of Sheffield]
Western Bank]
T]
Town/City Sheffield]
Postcode	-
S10 2TN	7

Place of Study

What type of sponsor will you be studying with?

Select 'Higher Education Provider with a track record of compliance'.

th	e <u>Register of Student sponsors</u> sets out what type of sponsor each institution on a register is. A Higher Education Provider with a track record of compliance will ve the status 'General Student Sponsor – Track Record'.
$\left(\right)$	Independent School
(Higher Education Provider
	Higher Education Provider with a track record of compliance
(Overseas Higher Education Provider
$\left(\right)$	Publicly Funded College
$\left(\right)$	Private Provider
	What is the difference between a school and a higher education institution?

Primary site of study

Is this the site where the majority of your study will take place?

The University of Sheffield Western Bank Sheffield S10 2TN

Please check your CAS for the primary site of study and answer accordingly.

If the address is different from the one shown (for instance, if you are doing a work placement), then select "No" and enter the address as stated on your CAS.

UCAS details

Did you apply for your course through UCAS?

Only answer "Yes" if you applied for your course through <u>UCAS</u>. If you applied to the University of Sheffield directly, or through an agent, select "No".

If you applied through UCAS then your UCAS number will be stated on your CAS.

Please note that this question is not asking about or referring to your CAS number.

Academic Technology Approval Scheme (ATAS)

• Do you need to obtain permission from the ATAS?

What is your Academic Technology Approval Scheme (ATAS) reference number?

This is the reference number on the ATAS clearance certificate issued to you by the Foreign and Commonwealth Office.

You can find out if you need an ATAS certificate on your CAS.

If your course requires <u>ATAS clearance</u>, include the details here, and upload the ATAS certificate with your supporting documents.

Future official financial sponsor

• Will you be receiving money from an official financial sponsor for your continuing studies?

If you will be receiving money from an official financial sponsor, select "Yes". A financial sponsor can be the British Council, the British government or your home government, an international organisation or company (with an office in more than one country) or a university.

In the follow up question, select the appropriate option out of the following, as applicable.

- My Student sponsor has confirmed this information on my CAS
- Letter of official financial sponsorship
- I am not being wholly sponsored

Course information

- Name of sponsor institution (school/college/university)
- Course name
- Qualification you will get

Please enter the information as is stated on your CAS Please note that the qualification in your CAS may refer to NQF. RQF and NQF level are interchangeable (eg. NQF7 is also RQF7).

SCQF refers to the equivalent Scottish qualification which is not used at the University of Sheffield.

The University of Sheffield		
Course name		
MSc Aerospace Engineering		
Qualification you will get		
This is the level of the qualificatio	n you will receive at the end of your co	ourse.
	of your qualification, find out what qua	alification
levels mean here or ask your spon	isor institution.	
RQF7/SCQF11	RQF1/SCQF4 RQF2/SCQF5	ase check g <u>ov</u>) be reused will
Are you going to be a student un	RQF3/SCQF6 RQF4/SCQF7	ok an appoint
What is a student union sabba	RQF5/SCQF8	
	RQF6/SCQF9/10	llege/universit
Yes No	RQF7/SCQF11	
	RQF8/SCQF12	
	CEFR A1 CEFR A2	
Save and continue	CEFR B1	
	CEFR B2	
	CEFR C1	vill receive at t
	CEFR C2	qualification, f
	Postgraduate Doctor or Dentist Aviation qualification	stitution.
		v

IMPORTANT – As you are applying for a visa to study at the University of Sheffield, it is very important that you **do not** choose the 'Postgraduate Doctor or Dentist' category here. It is a common mistake for, especially for PhD students, to choose this answer. This category is only for those who are sponsored by Health Education England and not the University of Sheffield.

If you do choose this category in error, you will then see a new question: "Are you going to be a Postgraduate Doctor or Dentist on a recognised foundation programme?". If you see this question, please go back and change your answer to the question above. The correct level of your course is stated on your CAS.

If you answer 'Yes' to this question, UKVI will process your application as a Postgraduate Doctor or Dentist application, and not a standard Student visa application, which could lead to complications, and you may need to submit another application.

• Are you going to be a student union sabbatical officer?

Please select "No" unless your CAS confirms that you are going to be a student union sabbatical officer.

It is very important that you answer 'No' to this question if your CAS does not confirm this, even if you intend to stand for election as a sabbatical officer in the future. If you answer 'Yes' when you do not have a CAS issued for a sabbatical officer application, UKVI will input your applciation with the wrong casetype and you may need to resubmit your applciation.

If your CAS states your course title is 'Student Union Sabbatical Officer' you must answer 'Yes' to this question.

Course dates

- Course start date
- Course end date

Please copy this information from your CAS.

For continuing students, if there is a sponsor note confirming an **actual course start date** in the past then please use that as your course start date on the application form to make it clearer that the course duration is more than 12 months, if applicable. We often see errors where the UKVI have not granted a long enough "wrap- up" period after the course end date because the caseworker has believed the course to be shorter than 12 months, and only granted 7 days or 2 months after the course end date, instead of 4 months.

Please check your CAS carefully in case there is a note about this. It will either show in the '**Evidence Used to Obtain Offer**' or the '**Sponsor Notes**' section of the CAS.

There are instructions later in the guide on how you should enter the course dates in the Immigration Health Surcharge section of the form, as this is slightly different to above.

Accommodation payments

• Have you or your parent(s)/legal guardian(s) already paid any money to your sponsor for accommodation?

This is only money paid to your sponsor. For example, this does not include money paid to a private landlord or housing organisation. There is a limit on how much of this will count towards your maintenance requirement, and this is set out in the guidance <u>here.</u>

Only select "Yes" if you are staying at the University accommodation and have paid money to the University of Sheffield. Your CAS will also confirm if you have paid any fees for accommodation so please check that.

If you are staying in private accommodation, with family or in any other accommodation, select "No".

Course fees

• What are your course fees for your first year?

If your course is shorter than 12 months, state the total course fee. This information is on your Confirmation of Acceptance for Studies (CAS) statement. Alternatively, you can contact your sponsor for this information.

Please refer to your CAS for this information.

Please be aware that if you have a scholarship or tuition fee discount, there will be a sponsor note confirming your reduced tuition fee. If this applies to you, you should enter the reduced fee.

• Have you or your parent(s) or legal guardian(s) already paid any of your course fees?

Please select "No" if you (or your parent(s) or legal guardian(s)) have not yet paid any of your course fee or if your course does not have a fee.

Select "Yes" if you (or your parent(s) or legal guardian(s)) have paid some or all of your course fee. You will then need to answer the following supplementary questions:

• How much has been paid?

This is listed in the 'Course fees paid' field in your CAS statement. If you have paid tuition fees since your CAS was issued, contact the Income Office at <u>studentcustomers@sheffield.ac.uk</u> for an update.

Once your CAS has been updated with your tuition fee payment, you can select 'My sponsor has confirmed this information on my CAS'.

Student Loan

• Are any of the funds required for this application in the form of a student loan?

If you intend to use a student loan to cover your course fees, and living costs for you (and any dependants) then select "Yes". If not, select "No".

Maintenance funds

 Are all of the maintenance funds required for this application in a bank account with your name on it?

If the money for the maintenance funds is held in your personal bank account, select "Yes".

If you are financially sponsored for your studies by an 'official financial sponsor' then you can select "No" for this question, even if your sponsor has already transferred the funds to you.

If you are relying on your parent(s)' or legal guardian(s)' bank statement, then select "No". You will be asked to provide further information as shown.

Are you relying on money held in an account under your parent(s) or legal guardian(s) name?
Yes No
Do you have permission from your parent(s) or legal guardian(s) to use this money?
Yes No
How can you prove they are your parent(s) or legal guardian(s)?
Birth certificate
Adoption certificate
O Court document

Please note that if you will be using your parent(s)' or legal guardian(s)' bank statement, you will also need to provide a **consent letter** from the account holder.

Please carefully read <u>the information available on our website</u> to check how you can meet the maintenance requirements and the financial documents you will need to submit as evidence of this.

Additional Information

Finally, in this section, you will be given the opportunity to include additional information about your application. Only complete this section if you feel you need to inform UKVI of your personal circumstances that may affect your visa application.

If you needed to add more information about your application but were not able to, you can write it here.		
If there is no further information you want to add, click the 'Save and continue' button.		
Add further details:		
Maximum of 1,000 characters		
Save and continue Cancel		

To complete the "Application" section, you will be asked to review the information you have provided. Please check this page carefully to ensure that the information provided is accurate.

3. Documents

This section will list the documents you may have to provide with your visa application. It will be split into "**Mandatory Documents**" and "**Other Documents**". Use this and the checklist as a guide for documents required, instead of the form provided by the local visa application centre.

Please note that you will need to tick each box to confirm you will provide the requested document and to be able to progress further.

Later on in the application process, you will be invited to upload your documents to UKVI's commercial partner's website. If you do not have access to a scanner, you can take your documents with you to your appointment where UKVI's commercial partner can scan them for you.

4. Declaration

Please read through the conditions listed and confirm you understand and accept them.

On the next page, please read through the declaration and select the appropriate option.

If your application is successful, there will be conditions on your visa or leave to remain. This will include, for example, whether you are able to work in the UK.

If you stay in the UK without permission:

- You can be detained
- You can be prosecuted, fined and imprisoned
- You can be removed and banned from returning to the UK
- You will not be allowed to work
- You will not be able to rent a home
- · You will not be able to claim any benefits and can be prosecuted if you try to
- You can be charged by the NHS for medical treatment
- You can be denied access to a bank account
- DVLA can prevent you from driving by taking away your driving licence

I confirm that I understand and accept these conditions

Save and continue

By sending this application, you confirm that to the best of your knowledge and belief the following is correct:

- the information relating to the application
- the supporting evidence

I understand that the data I have given can be used as set out in the <u>privacy policy</u>

I consent to organisations, including financial institutions, providing information to the Home Office when requested in relation to this application.

I understand that any passports/travel documents submitted in support of my application, which remain uncollected after 3 months from the date they were ready for collection, will be returned to an office of the authority that issued the document. If this happens, the Visa Application Centre will be able to advise where the document has been sent.

I have discussed with any other applicants that I am acting on behalf of, and confirmed that the contents of the application are correct and complete.

I agree to the terms and conditions.

I understand that if false information is given, the application can be refused and I may be prosecuted, and, if I am the applicant, I may be banned from the UK.

l confirm that:

I accept the above

) I am the applicant aged 18 or over

) I am the applicant aged under 18

I am the parent or legal guardian of the applicant who is aged under 18 and completing and submitting the form on their behalf

) I am submitting the form on behalf of the applicant

You will then be provided with the opportunity to review your answers.

5. Pay

The next steps will be to first pay the <u>Immigration Health Surcharge (IHS)</u>, then pay the visa application fee. Once payment is completed, you will be able to download your '**document checklist**' and '**application form**', which you should save.

Immigration Health Surcharge Payment

Please ensure that you select 'NO' to the question 'Staying in the Isle of Man, Jersey or Guernsey'. If you select 'YES' to this, it will calculate a charge of £0 for the IHS and UKVI will then send you a top-up link by email later in the application process, giving you a deadline to pay the correct amount. This could lead to delays with your application.

If you answer "YES" to the question "Are you under 18 and in local authority care?" the form will also calculate the charge as £0 and UKVI will have to contact you and ask you to pay a top-up if you answer "YES" but this does not apply to you. "Local authority care" means that you are looked after by a local authority (such as a local UK council, for example Sheffield City Council) rather than your parents or legal guardians. If you think this may apply to you, you should contact ISSAC.

Continuing Students - If you are applying for a visa to continue the same course that your current visa is for, you should enter the course start date from the course start field on your CAS in the 'Course start date' section here, even if there is a note on your CAS about the actual course start date. The IHS should only be calculated from the date of your visa application, and not retrospectively from your original course start date. You will then get the opportunity to enter the actual course start date confirmed in the sponsor note on your CAS under the 'Continuing course' section as shown below:

Summary

Missing Details	
Your details	
Add where you are planning to stay. Add your course start date Add your course end date Add whether you are continuing a course Add the location of your course	
The information taken from your visa application can't be changed or removed. If you'd like to change or remove this information you must start your visa application again.	

Your details

Applying from UK	Yes
Staying in Isle of Man, Jersey or Guernsey?	<u>Add where you are planning to stay</u>

Fullname		
Email		
From	Mexico	
Visa route	Student	
Visa type	Student	
Course start date	Add your course start date	
Course end date	Add your course end date	
Continuing course	Add whether you are continuing a course	
Location of course	Add the location of your course	
NQF7 Course		<u>Change</u>
Masters Degree Course		<u>Change</u>
Course less than 13 Months		<u>Change</u>

ACL Code – Delivery of BRP

After your IHS payment, you will be prompted to select an ACL (alternative collection location) code. You can enter the code for the University of Sheffield which is **2HE237**. This will instruct UKVI to deliver your BRP to the University of Sheffield, where we can arrange for you to collect it.

6. Further actions



- On this page, you'll have the option to download your 'Document Checklist' and 'Application form'. You can upload your 'Document Checklist' as one of the documents to show proof of your application.
- You will also see a green button on the right-hand side on this page to 'Book Appointment'. Click on this
 to register an account on UKVI's commercial partner's website, upload your documents and make an
 appointment.
- Keep your log in details safe.
- Take your original passport to your appointment.
- It is recommended to keep a copy of your application, document checklist and copy of the documents you have uploaded with your application.

Withdrawing Your Application - Please seek advice

There are different reasons why you may wish to withdraw (also known as cancelling) your visa application after submitting it. Sometimes, applicants wish to do this because they notice they have made a mistake on the application. In many cases it is not necessary to cancel an application and cancelling can sometimes create more problems than continuing with the application.

If you are thinking about cancelling your applciation for any reason, please ensure that you contact ISSAC for advice before doing so.

Contact Us

We hope that you have found this guide useful.

If you have any questions or need further assistance, please feel free to contact us.