


Minimum Unit Pricing (MUP)

Evidence Assets developed by:-



Master Slide Deck for all MUPLocal presentations

1. Short UTLA/Region specific slides



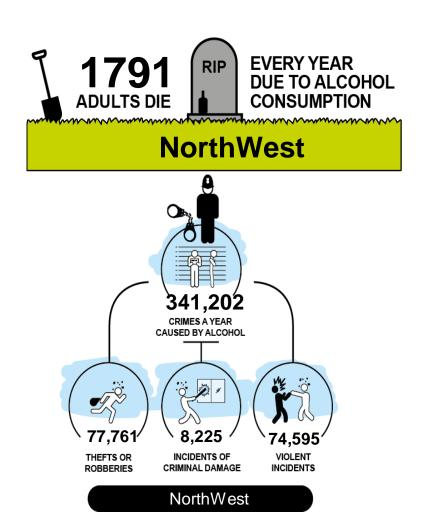
Minimum Unit Pricing (MUP)

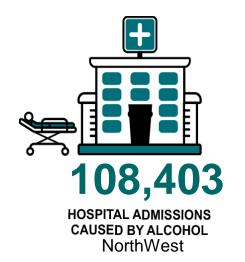
Exploring the impact of the local implementation of a minimum price for a unit of alcohol

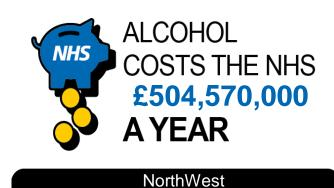
- the evidence for

Setting the Scene

The scale of the local problem



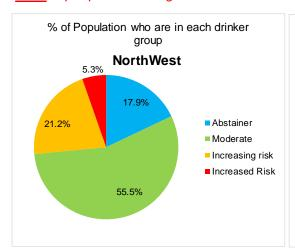




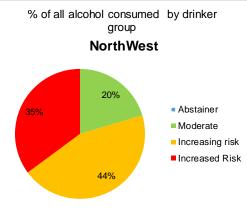


In NorthWest

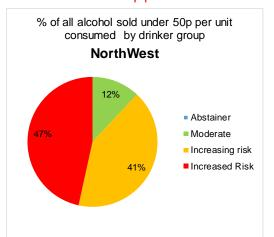
5.3% of people drink at high risk levels

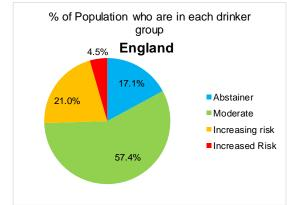


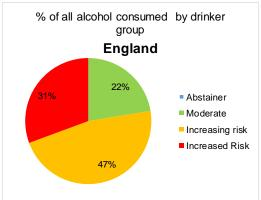
They drink 35% of all alcohol

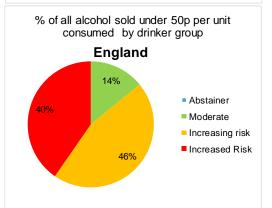


They drink <u>47%</u> of the cheap alcohol sold below 50p per unit

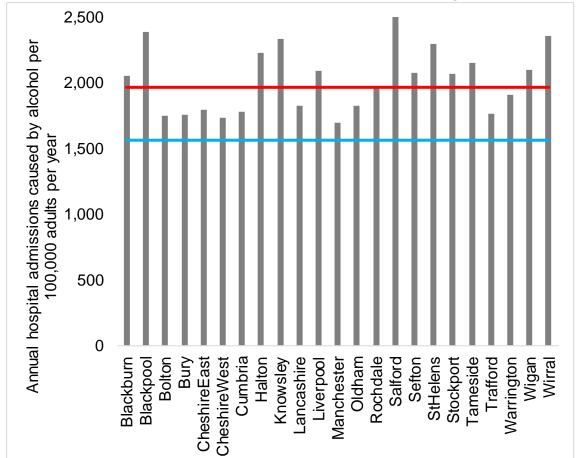


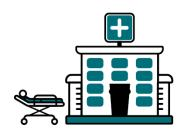






Alcohol attributable hospital admissions per 100,000 adult per year

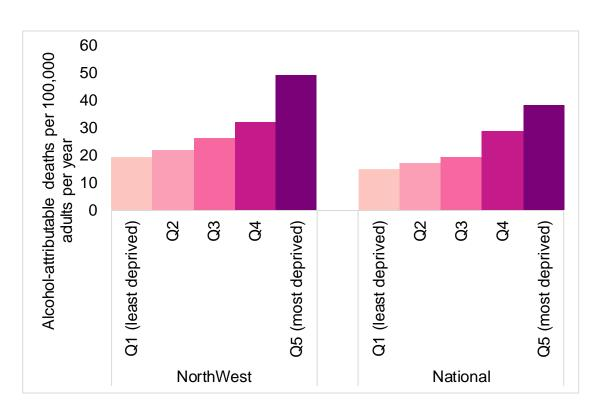




The North West experiences more alcohol related hospitalisations per population than nationally



Alcohol-attributable Deaths per 100,000 Adult Population by Index of Multiple Deprivation Quintile





More deprived areas experience higher rates of alcohol attributable deaths – and the gap between rich and poor can be bigger in many LAs than it is nationally



Impact of MUP

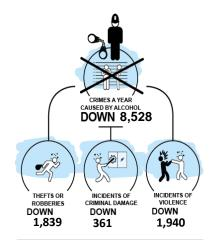
Impact of a 50p MUP locally?





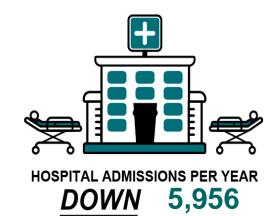
NorthWest

MUP IMPACT -



NorthWest





NorthWest

—— MUP IMPACT ——



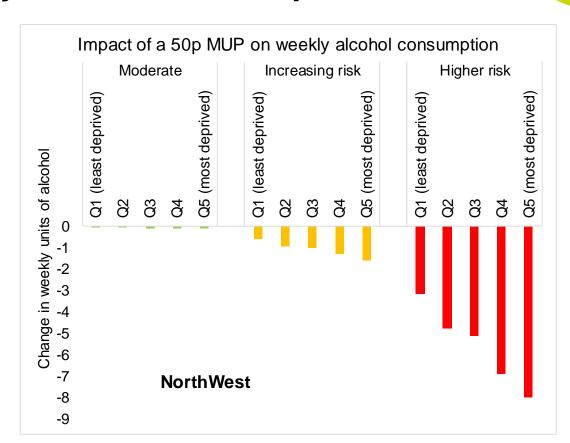
Impact of 50p MUP on Average Weekly Alcohol Consumption



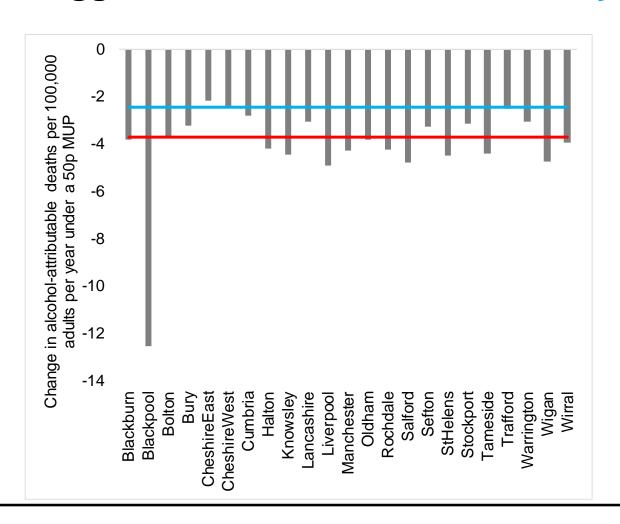
Consumption



DOWN -5.1%



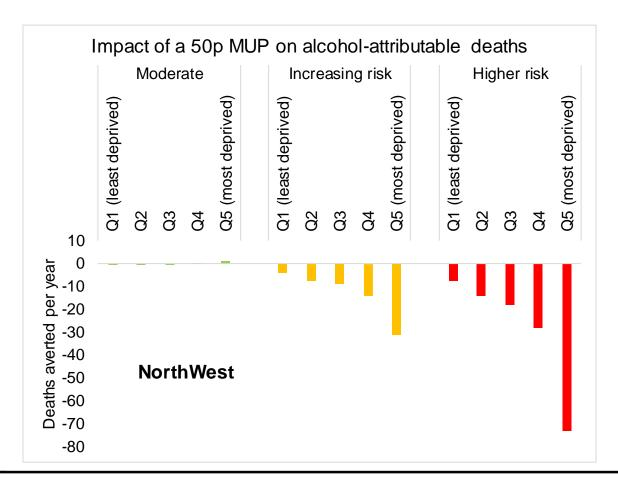
Impact of 50p MUP on alcohol related deaths is bigger in North West than Nationally



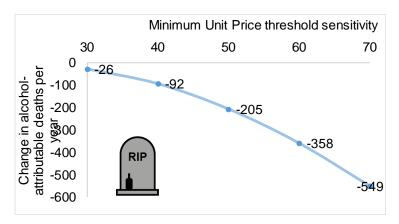


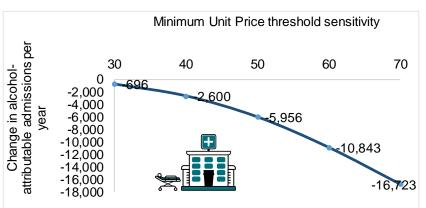


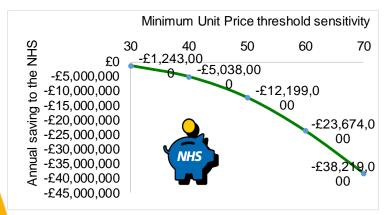
Impact on alcohol related deaths is bigger in higher risk drinkers and in deprived areas

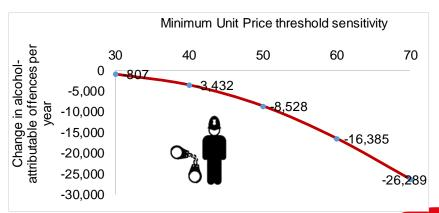


A 50p MUP is around 10 times more effective than a 30p threshold & 2 times more effective than a 40p threshold

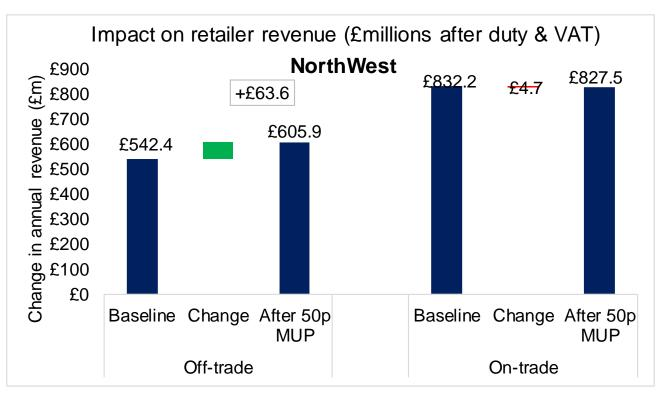








Impact on Alcohol Sales for Business



Off trade retailers would see substantial increased revenue

On trade retailers would see very little change in revenue