Decision-Maker Preference Modeling in Interactive Multiobjective Optimization

Luciana R. Pedro and Ricardo H. C. Takahashi

Universidade Federal de Minas Gerais, Brazil

7th International Conference on Evolutionary Multi-Criterion Optimization

Universidade Federal de Minas Gerais, Brazil

Luciana R. Pedro and Ricardo H. C. Takahashi Decision-Maker Preference Modeling in Interactive Multiobjective Optimization



Introduction

This work presents the results of the hybridization of the iTDEA with an enhanced version of the NN-DM.

iTDEA - [Köksalan and Karahan(2010)]

The iTDEA (Interactive Territory Defining Evolutionary Algorithm) is a preference-based multiobjective evolutionary algorithm that interacts with the Decision Maker (DM) during the course of optimization.

▶ NN-DM - [Pedro and Takahashi(2011)]

The NN-DM model is a preference model encoded as a neural network, which is trained using ordinal information only, provided by queries to the DM.



The iTDEA detaches preferred regions by obtaining denser solutions in those regions and generating a sparse set of solutions in other regions.

The NN-DM model makes the preference information available for being used in other decision processes. This methodology can be useful in those situations in which a recurrent decision process must be performed.

The main point raised here is: the information obtained from the DM should not be discarded, leading to a new complete interaction with the DM each time a new run of a problem of the same class is required.

Luciana R. Pedro and Ricardo H. C. Takahashi Decision-Maker Preference Modeling in Interactive Multiobjective Optimization

Introduction iTDEA NN-DM Model DM Calls Computational Experiments Conclusions

The iTDEA algorithm is an interactive approach that aims to converge to the preferred solutions of the DM by progressively obtaining preference information from the DM.

At the minimum, the DM may only choose the solution s/he prefers among the several solutions provided at each interaction stage. Alternatively, the DM may set the values of some parameters.

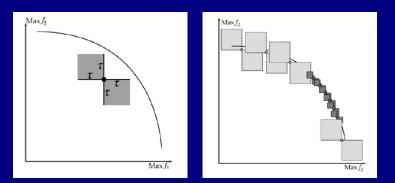
A territory around each solution is created, where no other solutions are allowed. This property maintains the population diversity, with different sizes depending on the individual's location on the Pareto-optimal frontier.

The algorithm aims to converge to the final preferred region of the DM.

| | ITDEA | | |
|----------|-------|--|--|
| | | | |
| | | | |
| Territor | ries | | |

Different territory sizes

Territory in two dimensions



Luciana R. Pedro and Ricardo H. C. Takahashi Decision-Maker Preference Modeling in Interactive Multiobjective Optimization



The information extracted from the DM by the iTDEA is useful only within the scope of the optimization process in which such information is obtained.

However, it should be noticed that, very often, a multiobjective optimization problem might be solved for slightly different conditions, which makes the Pareto-front to become different from one run to the other, with the DM's preferences kept unchanged.

For instance, a product may be produced in different instances with different constraints in the resources availability, or with different parameters in some objective functions.



NN-DM Model

The NN-DM model is a representation for the DM's preferences using neural networks that has the purpose of reproducing the ordering of alternatives that would be delivered by the utility function ${\cal U}$ in a specific domain.

The NN-DM goal is to find a representation $\hat{\mathcal{U}}$ that models the DM's preferences using ordinal information obtained from queries presented to the DM.

The $\hat{\mathcal{U}}$ function must preserve the ordinal relationship between any two points, which is equivalent to stipulate that the level sets of \mathcal{U} and $\hat{\mathcal{U}}$ must be the same.

The role of such a function is to replace the DM in new instances of the same multi-objective optimization problem, avoiding the formulation of new queries.

| | NN-DM Model | | |
|--|-------------|--|--|
| | | | |
| | | | |

The NN-DM Methodology

Step 1: Choose the domain \mathcal{A} for approximation.

The available alternatives are used for this purpose.

Step 2: Build a partial ranking, assigning a scalar value to each alternative and finding a partial sorting for the alternatives.

Select pivots and sort them in ascending order of the DM's preferences. Assign a rank to each pivot and therefore, a rank to each remaining alternative using comparisons with the pivots.

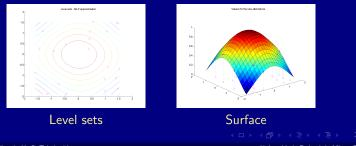
Step 3: Construct an artificial neural network $\hat{\mathcal{U}}$ which interpolates the results and approximates the DM utility function \mathcal{U} .

The alternatives within the domain are used as inputs and their ranking level as outputs.





Resulting estimated utility function



Luciana R. Pedro and Ricardo H. C. Takahashi Decision-Maker Preference Modeling in Interactive Multiobjective Optimization



In the iTDEA, the DM is required to interact with the optimization process at predetermined generations (4 or 6 times). In each interaction, the DM is required to find the best solution among those P filtered solutions. For m objectives, P = 2m, except in the first stage, in which P = 4m.

Considering that only ordinal information is available with binary comparisons, for each set of *n* elements, at least n-1 queries are made to the DM. Thus, a lower bound for the number of queries presented to the DM would be 10m - 4 in 4 interactions and 14m - 6 in 6 interactions.

Those estimates were used as a reference for the number of queries that may be used to construct the model for the DM's preference.

Luciana R. Pedro and Ricardo H. C. Takahashi Decision-Maker Preference Modeling in Interactive Multiobjective Optimization

DM Calls - NN-DM

In the NN-DM, the DM provides only ordinal information.

Let *n* be the total number of alternatives and $p = \log n$ the number of pivots for the partial sorting. The average (upper bound) total of queries to the DM is given by $n \cdot \log(\log n)$.

By considering the alternatives in a domain instead of the Paretooptimal solutions only, the dominance also can be used to replace the DM in some decisions, making the process cost-effective.

Computational Experiments

| | 2 <i>D</i> | 3 <i>D</i> |
|----------------------------|------------|------------|
| Ideal vector, f^* | (0,0) | (0, 0, 0) |
| Number of interactions H | 4 | 4 |
| Population size | 200 | 200 |
| $	au_{0}$ | 0.1 | 0.1 |
| $	au_{H}$ | 0.001 | 0.001 |
| Number of iterations T | 10 000 | 10 000 |
| Number of replications | 50 | 50 |
| Number of training points | 12 | 18 |
| Estimate number of queries | 20 | 44 |

Table : Test parameters

Luciana R. Pedro and Ricardo H. C. Takahashi

Decision-Maker Preference Modeling in Interactive Multiobjective Optimization

| | | Computational Experiments | |
|--|--|---------------------------|--|
| | | | |

DM Utility Function

In all cases, the DM utility function is simulated considering the following function:

$$\mathcal{U}(p) = \exp(-\mathbf{f} \cdot A \cdot \mathbf{f}^t)$$

 $A_{100} = \left[\begin{array}{cccc} 0 & 0 & 0 \\ 0 & 0 & 0 \end{array} \right] \qquad A_{111} = \left[\begin{array}{cccc} 0 & 1 & 0 \\ 0 & 0 & 1 \end{array} \right]$

► Bi-objective,
$$\mathbf{f} = (f_1, f_2)$$

$$A_{10} = \begin{bmatrix} 1 & 0 \\ 0 & 0 \end{bmatrix} \quad A_{11} = \begin{bmatrix} 1 & 0 \\ 0 & 1 \end{bmatrix}$$
► Three-objective, $\mathbf{f} = (f_1, f_2, f_3)$

$$\begin{bmatrix} 1 & 0 & 0 \end{bmatrix} \qquad \begin{bmatrix} 1 & 0 & 0 \end{bmatrix}$$

Luciana R. Pedro and Ricardo H. C. Takahashi

Decision-Maker Preference Modeling in Interactive Multiobjective Optimization

Bi-Objective Optimization Problem

As a first example, the following bi-objective optimization problem with two decision variables is considered:

$$\mathbf{p} = \{p_1, p_2\}, \quad \mathbf{f} = (f_1, f_2),$$

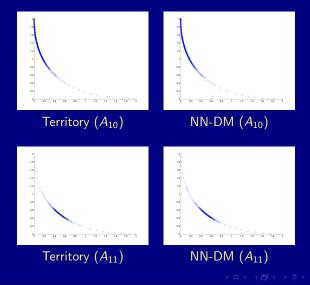
$$f_i(\mathbf{p}) = (\mathbf{p} - \mu_i) \cdot M \cdot (\mathbf{p} - \mu_i)^{\mathrm{r}}, i = 1, 2$$
$$M = \begin{bmatrix} 1 & 0 \\ 0 & 1 \end{bmatrix} \qquad \qquad \mu_1 = \begin{bmatrix} 1 & 0 \\ \mu_2 = \begin{bmatrix} 0 & 1 \end{bmatrix}$$

Luciana R. Pedro and Ricardo H. C. Takahashi

Decision-Maker Preference Modeling in Interactive Multiobjective Optimization



2D Results



Luciana R. Pedro and Ricardo H. C. Takahashi Decision-Maker Preference Modeling in Interactive Multiobjective Optimization



Three-Objective Optimization Problem

An optimization problem with three objectives and three variables is also considered:

$$\mathbf{p} = \{p_1, p_2, p_3\}, \quad \mathbf{f} = (f_1, f_2, f_3),$$

$$f_i(\mathbf{p}) = (\mathbf{p} - \mu_i) \cdot M \cdot (\mathbf{p} - \mu_i)^t, i = 1, 2, 3$$

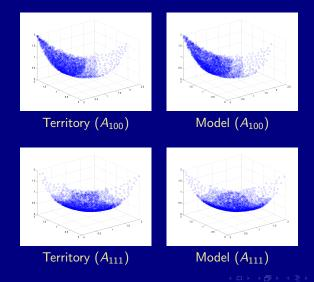
| | 1 | 0 | 0 | $\mu_1 = [1 \ 0 \ 0]$ |
|------------|---|---|---|-----------------------|
| M = | 0 | 1 | 0 | $\mu_2 = [0 \ 1 \ 0]$ |
| <i>M</i> = | 0 | 0 | 1 | $\mu_3 = [0 \ 0 \ 1]$ |

Luciana R. Pedro and Ricardo H. C. Takahashi

Decision-Maker Preference Modeling in Interactive Multiobjective Optimization



3D Results



Luciana R. Pedro and Ricardo H. C. Takahashi Decision-Maker Preference Modeling in Interactive Multiobjective Optimization

Conclusions

Conclusions

This work presented a methodology that allows to get the information concerning the Decision-Maker (DM) preferences.

The preference information is acquired from the DM in the course of one run of an interactive evolutionary multiobjective optimization algorithm (iTDEA) and stored in a neural network (NN-DM), which is trained using ordinal information only.

The proposed methodology can be useful in those situations in which a recurrent decision process must be performed.

The information obtained from the DM should not be discarded, leading to a new complete interaction each time a new run of this class of problems is required.



Bibliography

- Murat Köksalan and İbrahim Karahan. An interactive territory defining evolutionary algorithm: itdea. IEEE Trans. Evolutionary Computation, 14(5):702–722, 2010.
- Luciana R. Pedro and Ricardo H. C. Takahashi. Modeling decision-maker preferences through utility function level sets.
 - In 6th International Conference on Evolutionary Multicriterion Optimization, volume 1, 2011.

| | | Conclusions |
|--|--|-------------|
| | | |
| | | |

Thank you!

Luciana R. Pedro and Ricardo H. C. Takahashi Decision-Maker Preference Modeling in Interactive Multiobjective Optimization