

Horizon 2020 European Union funding for Research & Innovation

Horizon 2020 Grant Agreement Number 734798

indoor small-cell Networks with 3D MIMO Array Antennas (is3DMIMO)



D4.4 Project Workshop (Year 1)

Authors(s)	Xiaoli Chu, Jiliang Zhang, Andres Alayon Glazunov, Jian Yang, Haonan Hu, Bleron Klaiqi, Hanye Hu
Author(s) Affiliation	USFD, UK; LZU, China; Chalmers, Sweden; UT, Netherland; Ranplan, UK
Editor(s):	Xiaoli Chu, Songjiang Yang
Status-Version:	Final-1.0
Project Number:	734798
Project Title:	indoor small-cell Networks with 3D MIMO Array
	Antennas
Project Acronym:	is3DMIMO
Work Package Number	4

Abstract

The is3DMIMO project workshop (year 1) consists of 6 oral presentations on the research & innovation work carried out within the is3DMIMO project in year 1. The workshop was held on at Chalmers University of Technology in Gothenburg, Sweden, on 23 May 2018. This deliverable includes the workshop agenda, the list of attendees, the list of presentations, and the slides of the technical presentations, which also include the secondment experiences of the corresponding researchers within the project in year 1.

Keywords

Project workshop, presentation, massive MIMO, 3D MIMO, antenna arrays, indoor channel measurement, indoor MIMO channel modeling, small cells, indoor coverage.

Project Acronym: is3DMIMO 1/45 Funding Scheme: H2020 MSCA Project Coordinator: The University of Sheffield Grant Agreement No. 734798



Horizon 2020 European Union funding for Research & Innovation

Marie Sklodowska-Curie Research and Innovation Staff Exchanges (Project No. 734798)

Indoor Small-cell Networks with 3D MIMO Array Antennas (is3DMIMO)

is3DMIMO Year-1 Workshop Agenda

Gothenburg, Wednesday 23 May 2018

EL42, Hörsalsvägen 11, ED-Building Main Entrance, 4th Floor
Dept. of Electrical Engineering, Chalmers Univ. of Technology, S-412 96, Gothenburg, Sweden
http://maps.chalmers.se/#85836dd1-2322-4db0-bfd8-af8c19a19e35

Tel: +46 31 7721736 Email: jian.yang@chalmers.se, x.chu@sheffield.ac.uk

Time	Theme	Presenter(s)
9:00 – 9:45	Workshop opening and project overview	Xiaoli Chu
9:45 – 10:15	Coffee break	
10:15 – 12:00	Researcher individual presentations, each presentation (30 minutes) consisting of: • Secondment presentation (10 minutes): • Background (education/research/experience and home institution); • Secondment info (when/where/accommodation/which office/which WP/tasks/financial support), knowledge gained, impact on the project and on career. • Technical presentation (20 minutes): research findings and results on a topic that is relevant to the project.	Jiliang Zhang Andres Alayon Glazunov Jian Yang
12:00 - 13:30	Lunch	
13:30 – 15:00	Researcher individual presentations (30 minutes each)	Haonan Hu Bleron Klaiqi Hanye Hu
15:00 – 15:15	Coffee break	
15:15 – 16:30	 Project management meeting Summary of Project Workshop Year 1 Mid-term meeting agenda walkthrough Review of deliverables/milestones Review of secondments and planning from each site Dissemination and outreach activities (project website, project logo, YouTube video, social media, acknowledgement of EU funding, Project Workshop Year 2, etc.) 	Xiaoli Chu Andres Alayon Glazunov Jian Yang Charlotte Elmquist Lars-Inge Sjöqvist Jiliang Zhang Haonan Hu Songjiang Yang

Project Acronym: is3DMIMO 2/45 Funding Scheme: H2020 MSCA Project Coordinator: The University of Sheffield Grant Agreement No. 734798

18:00 – 20:00	Dinner [©]	
---------------	---------------------	--

List of Attendees:

- Jian Yang (Chalmers University of Technology)
- Xiaoli Chu (University of Sheffield)
- SongJiang Yang (University of Sheffield)
- Haonan Hu (University of Sheffield)
- Bleron Klaigi (University of Sheffield) via Skype
- Andres Alayon Glazunov (Chalmers University of Technology/University of Twente)
- Charlotte Salmenius (Gapwaves)
- Lars-Ingen Sjöguist (Gapwaves)
- Hanye Hu (Ranplan) via Skype
- Jiliang Zhang (Lanzhou University) via Skype
- Changfu Zou (Chalmers University of Technology)
- Li Yan (Chalmers University of Technology)
- Chao Fan (Chalmers)
- Ashraf Zaman (Chalmers University of Technology)
- Sadegh Mansouri Moghaddam (Chalmers University of Technology)

Technical presentations:

- Indoor 3D MIMO Channel Modelling (Jiliang Zhang, Lanzhou University)
- Single and Array Antennas Designs for Millimeter-Wave Applications (Andres Alayon Glazunov, University of Technology/University of Twente)
- Development of Massive MIMO Antenna Arrays for 5G Wireless Systems (Jian Yang, Chalmers University of Technology)
- Coverage Analysis of Ultra-densely Deployed Indoor Small-Cell Networks (Haonan Hu, University of Sheffield)
- Massive MIMO Relaying with Irregular Antenna Arrays (Bleron Klaiqi, University of Sheffield)
- 3D MIMO Modelling and Profilling in Ranplan Planning Tool (Hanye Hu, Ranplan)



¹ Prof. Yang has booked a restaurant for dinner. Attendees are expected to pay for themselves and then claim the expenses back from their institution/company.

Project Acronym: is3DMIMO 3/45 Funding Scheme: H2020 MSCA Project Coordinator: The University of Sheffield Grant Agreement No. 734798



Horizon 2020 European Union funding for Research & Innovation



European Union's Horizon 2020 research and innovation programme project Indoor Small-Cell Network with 3D MIMO Array Antennas (is3DMIMO)

Midterm Report for WP1 of is3DMIMO Indoor 3D MIMO Channel Modelling

Dr. Jiliang ZhangAssociate Professor
School of Information Science and Engineering
Lanzhou University, China

WP Introduction



Horizon 2020 European Union funding for Research & Innovation



Title

Indoor 3D MIMO channel modelling

Tasks

Task 1: Indoor 3D ray launching channel simulation incorporating elevation sub-path generation

Task 2: 3D SCME MIMO channel characterization

Task 3: Indoor 3D MIMO channel measurements

Objectives

(i) to investigate the mechanism of elevation sub-path generation for 3D ray launching based simulation;

(ii) to construct an indoor 3D SCME MIMO channel model based on 3D ray launching simulation;

(iii) to verify and calibrate the indoor 3D SCME MIMO channel model by indoor 3D MIMO channel measurements.

Deliverables

D1.1: Report on mechanism of sub-path generation in 3D ray launching [12]

D1.2: Report on characterization of 3D SCME in typical indoor environments [24]

D1.3: Database of 3D indoor channel measurements [36]

D1.4: Report on comparison between 3D MIMO channel measurements and model predictions [48]

Milestones

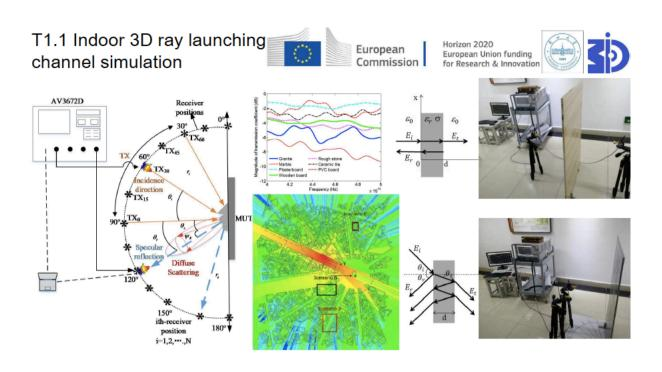
MS1: mechanism of sub-path generation in 3D ray launching

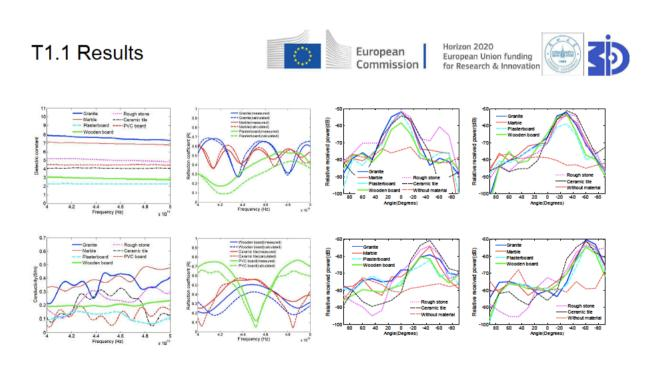
MS5: characterization of 3D SCME in typical indoor environments

MS8: Database of 3D indoor channel measurements

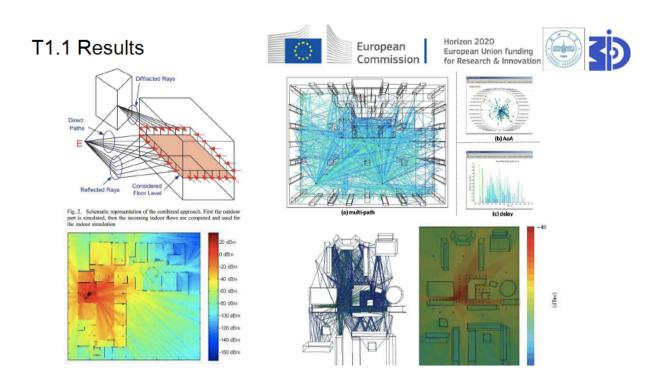
MS10: comparison between 3D MIMO channel measurements and model predictions

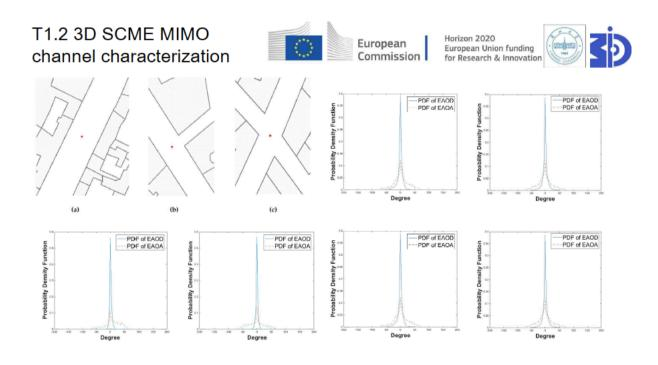
Project Acronym: is3DMIMO 4/45 Funding Scheme: H2020 MSCA Project Coordinator: The University of Sheffield Grant Agreement No. 734798





Project Acronym: is3DMIMO 5/45 Project Coordinator: The University of Sheffield






Project Acronym: is3DMIMO 6/45 Project Coordinator: The University of Sheffield

T1.2 Results




$$f_{EAOD}(x) = \begin{cases} \lambda_{1EAOD}e^{-\lambda_{1EAOD}x}, & x < 0\\ \lambda_{2EAOD}e^{-\lambda_{2EAOD}x}, & x > 0 \end{cases}$$


$$f_{EAOA}(x) = \begin{cases} \lambda_{1EAOA} e^{-\lambda_{1EAOA} x}, & x < 0\\ \lambda_{2EAOA} e^{-\lambda_{2EAOA} x}, & x > 0 \end{cases}$$



For more information please refer to:

[1] The impact of antenna height on 3D channel: a ray launching based analysis, Electronics, vol. 7, no. 1, 2018.





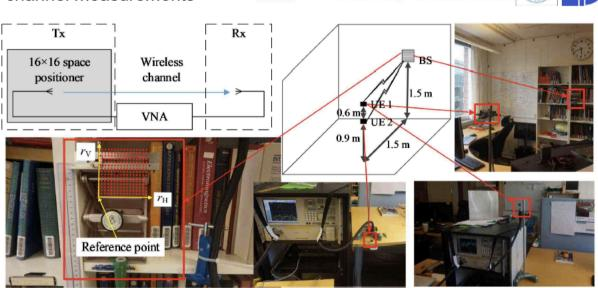
T1.3 Indoor 3D MIMO channel measurements



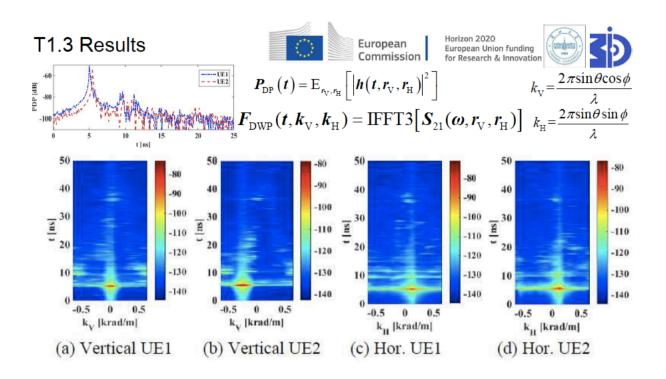
Horizon 2020 European Union funding for Research & Innovation

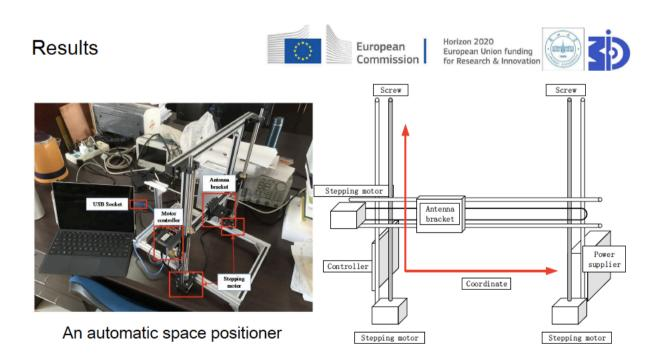






Project Acronym: is3DMIMO 7/45 Project Coordinator: The University of Sheffield





Project Acronym: is3DMIMO 8/45
Project Coordinator: The University of Sheffield

Deliverables/Implementation Submitted deliverable







D1.1: Report on mechanism of sub-path generation in 3D ray launching. [M12] Achieved milestones

MS1: mechanism of sub-path generation in 3D ray launching. [M12]

Published Publications

- [1] Q Hong (USFD), J Zhang (LZU), H Zheng (USFD), H Li (USFD), H Hu (USFD), B Zhang (USFD), Z Lai (RPN) and J Zhang (USFD/RPN), The impact of antenna height on 3D channel: a ray launching based analysis, Electronics, vol. 7, no. 1, 2018.
- [2] H Li (USFD), J Zhang (LZU), Q Hong (USFD), H Zheng (USFD), and J Zhang (USFD/RPN), Exploiting adaptive modulation in E-band software-defined backhaul network, IEEE CCWC, 2018.
- [3] J Zhang (LZU), Y Wang (HITSZ), J Zhang (USFD/RPN), L Ding (HITSZ), Polarization Shift Keying (PolarSK): System Scheme and Performance Analysis, IEEE Trans. Veh. Tech., vol. 66, no. 11, 2018.

Publications under Review

- [1] X Liao (CQUPT), Y Shao (CQUPT), Y Wang (CQUPT) and J Zhang (USFD/RPN), Measurements of electromagnetic characteristics of typical construction materials over 40-50 GHz, IEEE Trans. Ant. Propag. Submitted.
- [2] J Zhang (LZU), A A Glazunov (Chalmers/UT), J Yang (Chalmers), X Chu (USFD), and J Zhang (USFD/RPN), An indoor massive 3D-MIMO channel sounding, IEEE ISAP, Submitted.

Publications under Preparation

[1] (LZU,Chalmers,UT,CQUPT,USFD,RPN), A Minimum least squares inspired reflection rays resolution algorithm for thin material electromagnetic properties measurement, Under preparation.

Secondments

First Name Last Name From



Horizon 2020 European Union funding for Research & Innovation





	Euse manne			Deale Date	Line Date				
Lars-Inge	Sjöqvist	Gapwaves	USFD	26-01-2017	26-01-2017	0.03			
Errong	Pei	CQUPT	USFD	01-01-2017	27-02-2017	1.9			
Bleron	Klaiqi	USFD	Gapwaves	01-05-2017	30-11-2017	7			
Jie	Zhang	USFD	CQUPT	13-04-2017	29-04-2017	1.4			
				14-07-2017	07-08-2017				
Haonan	Hu	USFD	CQUPT	27-03-2017	06-05-2017	1.33			
Xiaoming	Tu	Ranplan	CQUPT	20-05-2017	05-06-2017	0.57			
Во	Ma	USFD	CQUPT	07-06-2017	22-06-2017	0.53			
Yang	Wang	HITSZ	USFD	18-06-2017	28-07-2017	1.37	T1.1	D1.1	MS1
Zhiqiang	He	HITSZ	USFD	18-06-2017	28-07-2017	1.37	T1.1	D1.1	MS1
Qi	Hong	USFD	CQUPT	24-01-2017	19-04-2017	2.9	T1.1	D1.1	MS1
Fuyou	Li	USFD	CQUPT	14-06-2017	26-07-2017	1.43			
Xiaoli	Chu	USFD	CQUPT	24-07-2017	27-08-2017	1.13			
Qiaoshou	Liu	CQUPT	USFD	24-08-2017	17-08-2018	11.83			
Jian	Yang	Chalmers	HITSZ	29-06-2017	09-08-2017	1.4			
Andrés	Alayon Glazunov	Chalmers	HITSZ	29-09-2017	29-10-2017	1.03			
Mouhamed	Abdulla	Chalmers	HITSZ	04-07-2017	04-08-2017	1.03			
Jiliang	Zhang	LZU	Chalmers	01-07-2017	28-02-2018	8	T1.3	D1.3	MS8
Peng	Wu	HITSZ	USFD	06-02-2018	25-02-2018	0.67	T1.2	D1.2	MS5
Wenfei	Yang	USFD	HITSZ	07-09-2017	05-12-2017	2.97	T1.2	D1.2	MS5
Songjiang	Yang	USFD	HITSZ	11-09-2017	22-12-2017	3.4	T1.1	D1.1	MS1
Ju	Tan	USFD	HITSZ	26-09-2017	12-11-2017	1.6	T1.1	D1.1	MS1
Hanye	Hu	Ranplan	CQUPT	24-01-2017	06-02-2017	0.93	T1.3	D1.3	MS8
Xiaoming	Tu	Ranplan	CQUPT	04-02-2018	26-02-2018	0.77			
Yuhua	Wu	Ranplan	CQUPT	14-07-2017	14-08-2017	1.03			
Bing	Xia	Ranplan	HITSZ	02-02-2018	24-02-2018	0.77			
Jiaqi	Wang	USFD	HITSZ	28-02-2018	28-05-2018	3.03			
Ju	Tan	USFD	CQUPT	04-04-2018	08-05-2018	1.17			

Secondments in 2017 for WP 1 From EU to CN

Planned secondments	22 PMs
Finished secondments	11.8PMs

Secondments in 2017 for WP 1

Planned secondments	35 PMs
Finished secondments	22.54 PMs

In the moment, finished secondments are behind the schedule

Project Acronym: is3DMIMO 9/45 Funding Scheme: H2020 MSCA Project Coordinator: The University of Sheffield Grant Agreement No. 734798

Photos



Horizon 2020 European Union funding for Research & Innovation







Photos



Horizon 2020 European Union funding for Research & Innovation







Project Acronym: is3DMIMO 10/45 Project Coordinator: The University of Sheffield

Future implementation



Horizon 2020 European Union funding for Research & Innovation	11111
	1 1 1 1 1 1 1 1 1 1 1 1 1 1 1 1 1 1 1



From	Country	То	Country	Starting month	Duration	Task
USFD	UK	LZU	CN	17	0.62	T1.2
LZU	CN	CHALMERS	SE	18	6	T1.2
USFD	UK	LZU	CN	25	2.58	T1.2
HIT	CN	CHALMERS	SE	25	12	T1.3
CHALMERS	SE	HIT	CN	24	1	T1.2
CHALMERS	SE	HIT	CN	31	3	T1.2
CHALMERS	SE	HIT	CN	37	3	T1.3
HIT	CN	RPN	UK	27	2.59	T1.3
LZU	CN	RPN	UK	40	4	T1.3
CHALMERS	SE	RPN	UK	27	2	T1.2
CHALMERS	SE	RPN	UK	27	3	T1.3
CHALMERS	SE	RPN	UK	40	3	T1.3
RPN	UK	CHALMERS	SE	20	3	T1.3
RPN	UK	CHALMERS	SE	20	6	T1.2
RPN	UK	CHALMERS	SE	23	6	T1.3
	USFD LZU USFD HIT CHALMERS CHALMERS CHALMERS HIT LZU CHALMERS CHALMERS CHALMERS CHALMERS CHALMERS RPN RPN	USFD UK LZU CN USFD UK HIT CN CHALMERS SE CHALMERS SE CHALMERS SE HIT CN LZU CN CHALMERS SE CHALMERS SE CHALMERS SE HIT UCN CHALMERS SE CHALMERS SE CHALMERS SE CHALMERS SE CHALMERS SE CHALMERS SE RPN UK RPN UK	USFD UK LZU LZU CN CHALMERS USFD UK LZU HIT CN CHALMERS CHALMERS SE HIT CHALMERS SE HIT CHALMERS SE HIT HIT CN RPN LZU CN RPN CHALMERS SE RPN RPN UK CHALMERS RPN UK CHALMERS	USFD UK LZU CN LZU CN CHALMERS SE USFD UK LZU CN HIT CN CHALMERS SE CHALMERS SE HIT CN LZU CN RPN UK CHALMERS SE	USFD UK LZU CN 17 LZU CN CHALMERS SE 18 USFD UK LZU CN 25 HIT CN CHALMERS SE 25 CHALMERS SE HIT CN 31 CHALMERS SE HIT CN 37 HIT CN RPN UK 27 LZU CN RPN UK 40 CHALMERS SE RPN UK 27 CHALMERS SE RPN UK 40 RPN UK CHALMERS SE 20 RPN UK CHALMERS SE 20	USFD UK LZU CN 17 0.62 LZU CN CHALMERS SE 18 6 USFD UK LZU CN 25 2.58 HIT CN CHALMERS SE 25 12 CHALMERS SE HIT CN 24 1 CHALMERS SE HIT CN 31 3 CHALMERS SE HIT CN 37 3 HIT CN RPN UK 27 2.59 LZU CN RPN UK 40 4 CHALMERS SE RPN UK 27 2 CHALMERS SE RPN UK 27 3 CHALMERS SE RPN UK 27 3

Secondments for WP 1 From EU to CN

Planned secondments	45 PMs
Finished secondments	11.8 PMs
Remaining secondments	31.2 PMs

Secondments for WP 1 All

Planned secondments	81 PMs
Finished secondments	23.21 PMs
Remaining secondments	57.79 PMs

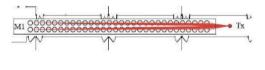
Future implementation

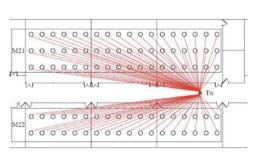


European Commission Horizon 2020 European Union funding for Research & Innovation











Project Acronym: is3DMIMO 11/45 Funding Scheme: H2020 MSCA Project Coordinator: The University of Sheffield Grant Agreement No. 734798



Horizon 2020 European Union funding for Research & Innovation





Thank you!

Project Acronym: is3DMIMO 12/45 Funding Scheme: H2020 MSCA Project Coordinator: The University of Sheffield Grant Agreement No. 734798



WP2 OTA aided 3D MIMO array antenna optimization for indoor small cells [WP lead partner: Chalmers]

D2.1 Single and Array Antennas Designs for Millimeter-Wave Applications

Andrés Alayón Glazunov, PhD, Docent.

Associate Professor, TE, University of Twente, The Netherlands.

Affiliate Associate Professor, E2, Chalmers University of Technology, Sweden.

D2.1 Deliverable: Single and Array Antennas Designs for Millimeter-Wave Applicationsan

D2.1 Authors:

- · Sadegh Mansouri Moghaddam, E2, Chalmers University of Technology, Gothenburg, Sweden;
- Andrés Alayón Glazunov, E2, Chalmers University of Technology, Gothenburg, Sweden;
- Jian Yang , E2, Chalmers University of Technology, Gothenburg, Sweden;
- · Yang Wang, Harbin Institute of Technology, Shenzhen Graduate School, China.

Editors:

Andrés Alayón Glazunov



Project Acronym: is3DMIMO 13/45 Funding Scheme: H2020 MSCA Project Coordinator: The University of Sheffield Grant Agreement No. 734798

WP2 Objectives

WP2: OTA aided 3D MIMO array antenna optimization for indoor small cells

Goals: WP2 aims to characterize and optimize the performance of 3D MIMO array antennas for indoor small-cell APs, by

- · Over-The-Air (OTA) aided optimization of array antennas for 3D SMX and 3D beamforming;
- · OTA characterization of array antennas in rich isotropic multi-path (RIMP) and random-line-of-sight (RLOS) environments;
- · Testing if array antennas designed to work well in RIMP and RLOS environments will work well in any other environment.



D2.1 Single and Array Antennas Designs for Millimeter-Wave Applications

- Needs:
 - ☐ High data-rate communications has drawn lots of attention towards the millimeter-wave (mm-wave) frequencies due to the availability of large chunks of bandwidth.
 - ☐ The applications are many, e.g., high resolution imaging and wireless communications over short distance at the V-band (60 GHz), but also over longer ranges at 20-40 GHz, suitable for 5G wireless systems.
- · Array antenna characteristics capable of delivering desired performance:
 - ☐ Ultra-wideband (UWB),
 - wide-scanning,
 - dual-polarized phased array antennas;
 - Such array antennas offer multi-channel and multi-function configurations with the ability to electronically scan the beam
- Requirements:
 - ☐ Desired performance as described above
 - ☐ Easy to manufacture and assemble
 - ☐ Low cost

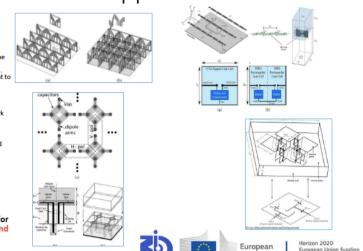


Project Acronym: is3DMIMO 14/45 Funding Scheme: H2020 MSCA Project Coordinator: The University of Sheffield Grant Agreement No. 734798

D2.1 Single and Array Antennas Designs for Millimeter-Wave Applications

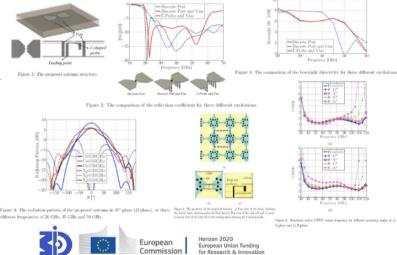
- · State of the art:
 - ☐ Tapered-slot arrays can provide a large bandwidth of 10:1 [5]. However, these antennas are relatively bulky and difficult to assemble
 - □ Planar dipoles are low-profile and versatile candidates. Using the Wheeler's current sheet [6], tightly-coupled dipoles above the ground plane can provide a relatively large bandwidth of 9:1 [7]. However, these arrays need a wideband balun for each element to sustain their performance. In [8:10], tightly-coupled dipoles are used together with a passive Marchand baluns.
 - used together with a passive Marchand baluns.

 To eliminate the complexity of the external balun, planar ultrawideband modular arrays (PUMAs) are proposed in [11,12].
 PUMAs are planar structures with an integrated feeding networl
 which can be manufactured by using simple multilayer PCB.
 Because of the integration of the feed, the need to have an
 external balun is eliminated in these nationars.
 - ☐ Another example of wideband antennas with integrated feeding network are the Magneto-Electric Dipoles (MED) [13-15]. However, these antennas are mostly considered for single-antenna, structures.
- All the above-mentioned UWB arrays will face scalability problems in terms of manufacturing and assembling as we move up to higher mm-wave frequencies.
- Although, there are many array antennas designed for mmW bands, most of them are relatively narrow band [16] or require a more complex and expensive manufacturing process [17].



D2.1 Single and Array Antennas Designs for Millimeter-Wave Applications

- · Proposed Solutions:
 - ☐ Designed an ultra-wideband bowtie antenna structure, of which the feeding mechanism is an integrated feeding network, implemented by multilayer PCB and via holes, the bandwidth of 2.6:1 is achieved with a reflection coefficient better than -8 dB for the single antenna, the radiation pattern is stable, and the directivity is between 5.8-8.3 dBi over the frequency band of 20-50 GHz.
 - □ Designed a dual-polarized ultra-wideband element based on tightly-coupled dipoles together with an integrated feeding network, where dualpolarization is implemented by using dual-offset configuration, and the relative bandwidth of 2.3:1 is achieved in terms of VSWR < 3 for scanning angles up to 60 GHz.
- One can see the resemblance of the proposed structure to the tightly-coupled dipoles fed with Marchand baluns, the MEDs and the PUMAs.
- Many different elements are combined in the design leading to a synergetic solution!



Project Acronym: is3DMIMO 15/45 Project Coordinator: The University of Sheffield



Project Acronym: is3DMIMO 16/45 Project Coordinator: The University of Sheffield

Achievements

In WP2, scientific research work has been carried out for D2.1, which has resulted in

- · an ultra-wideband bowtie antenna structure suitable for mm-wave applications and
- a dual-polarized ultra-wideband element in an infinite array environment for phased array antenna for mm-wave applications.

D2.1 presents the necessary groundwork to produce optimized array antennas for 3D Spatial Multiplexing (SMX) and 3D Beamforming that are parts of Task 2.1. The results of this deliverable lay the ground to work produced in Task 2.1 and is the input to work produced Task 2.2, Task 1.2 and Task 1.3.

On the personal level

- It was great experience to visit HITSZ and to meet new researchers and to make new friendships!
- The project has helped to widen my scientific collaborations and to get tenure at the University of Twente!



Project Acronym: is3DMIMO 17/45 Funding Scheme: H2020 MSCA Project Coordinator: The University of Sheffield Grant Agreement No. 734798

CHALMERS

Chalmers University of Technology

Development of Massive MIMO Antenna Arrays for 5G Wireless Systems

Jian Yang Chalmers University of Technology May 23th, 2018



Horizon 2020 European Union funding for Research & Innovation



CHALMERS

Chalmers University of Technology

Background

- Professor at Antenna Group, Chalmers University of Technology, Gothenburg, Sweden
 - PhD 2001 at Chalmers
 - Research engineer at Chalmers up to 2004,
 - 2004-2005 senior engineer at COMHAT
 - 2005 Assistant professor at Chalmers
 - 2010 Associated Professor at Chalmers
 - 2016 Professor at Chalmers

Project Acronym: is3DMIMO 18/45 Funding Scheme: H2020 MSCA Project Coordinator: The University of Sheffield Grant Agreement No. 734798

Chalmers University of Technology

Background

- Main Research Area
 - mmWave PCB/Sillicon antennas
 - mmWave multilayer phased array antennas
 - mmWave SWE (sheet waveguide element) antennas
 - Gap waveguide antennas
 - ultra-wideband (UWB) antennas
 - Over-the-Air measurement technologies
 - THz antenna
 - UWB radar systems
 - computational electromagnetics,
 - hat-fed antennas and reflector antennas
 - microwave components


CHALMERS

Chalmers University of Technology

Secondment

- Seconded from Chalmers to HITSZ (Harbin Institute of Technology Shenzhen Graduate School), Shenzhen, China, 20170628-20170809.
 - Seminar: delivery of knowledge to HITSZ
 - Several discussion meetings: Channel sounding, Channel modeling, etc. (Receiving knowledge)
- Planning 2nd secondment at Ranplan 20180625-20180726





Project Acronym: is3DMIMO 19/45 Funding Scheme: H2020 MSCA Project Coordinator: The University of Sheffield Grant Agreement No. 734798

Contribution to the project

- Contribution to the WP2
- OTA aided 3D MIMO array antenna optimization for indoor small cells
- K. Wan¹, C. Xie¹, Y. Zheng¹, J. Yin¹, **Jian Yang³** "A Multilayer-Stacked UWB Yagi Antenna," ISAP2017 in Thailand, Nov. 2017.
- Y. Zheng¹, J. Yin¹, X. Wang², X. Wan², Runqi Wu¹, Z. Liu¹ and Jian Yang³ "Dual-polarized Broadband Capped Bow-tie Antenna Subarray for 5G Communication" PIERS, July 2018.

¹Hunan University, China

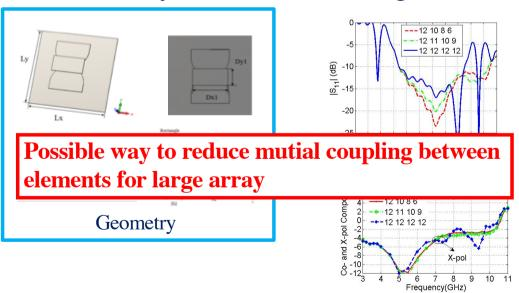
²State Grid Hunan Electric Power Company, China

³Chalmers University, Sweden

CHALMERS

Chalmers University of Technology

A Multilayer-Stacked UWB Yagi Antenna



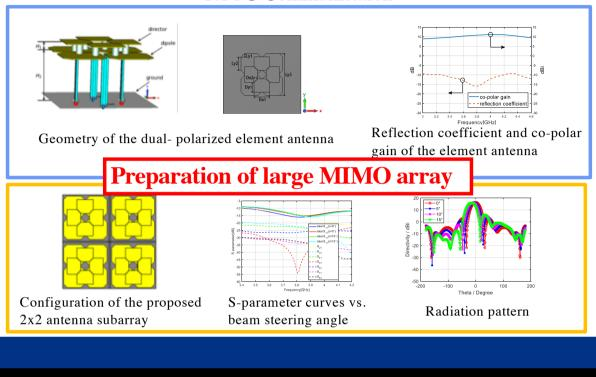
S11 and co-polar directivity and cross-polar directivity vs. different y-axis width directors. The marking of 12 10 8 6 means the width of the 1st (closest to the driver dipole), 2nd, 3rd, and 4th director, respectively.

Project Acronym: is3DMIMO 20/45 Funding Scheme: H2020 MSCA Project Coordinator: The University of Sheffield Grant Agreement No. 734798

CHALMERS

Chalmers University of Technology

Dual-polarized Broadband Capped Bow-tie Antenna Subarray for 5G Communication



CHALMERS

Chalmers University of Technology

Future work: 5G antenna concept

focusing on indoor parking system and communication system



Project Acronym: is3DMIMO 21/45
Project Coordinator: The University of Sheffield

CHALMERS

Chalmers University of Technology

Thanks

Project Acronym: is3DMIMO 22/45 Funding Scheme: H2020 MSCA Project Coordinator: The University of Sheffield Grant Agreement No. 734798



Coverage Analysis of Ultra-densely Deployed Indoor Small-Cell Networks

Haonan Hu

Department of Electronic and Electrical Engineering, University of Sheffield, Sheffield, UK



Horizon 2020 European Union funding for Research & Innovation





Background

2

Education:

- Oct/2014 present: PhD student in Communication, Dept. of Electronic and Electrical Engineering, University of Sheffield, Sheffield, UK
- <u>Sep/2010 June/2013</u>: **MEng** in Communication and Information System, Dept. of Communication and Information Engineering, **Chongqing** University of Posts and Telecommunications, Chongqing, China
- <u>Sep/2006 June/2010</u>: **BEng** in Communication, Dept. of Information and Communication Engineering, **Beijing** University of Posts and Telecommunications, Beijing, China



Horizon 2020 European Union funding for Research & Innovation



Project Acronym: is3DMIMO 23/45 Funding Scheme: H2020 MSCA Project Coordinator: The University of Sheffield Grant Agreement No. 734798



Secondment

3

- From University of Sheffield to Chongqing University of Posts and Telecommunications (27/03/2017 06/05/2017)
- **WP3-Task 3.1**: Derive fundamental performance limits of 3D MIMO small-cell networks in 3D indoor environments









Horizon 2020 European Union funding for Research & Innovation





Contributions

4

- Incorporating stochastic geometry into the limited-range indoor small-cell network analysis
- LOS and NLOS probability for a 2D indoor environment with walls locating randomly
- Analytical coverage probability is derived and validated by simulation
- Work has been accepted in *IEEE VTC2018-Fall* in Chicago, Illinois, USA.

H. Zheng, J. Zhang, H. Hu, and J. Zhang, "The Analysis of Indoor Wireless Communications by a Blocka Model in Ultra-dense Networks"



Horizon 2020 European Union funding for Research & Innovation



Project Acronym: is3DMIMO 24/45
Project Coordinator: The University of Sheffield



Indoor Coverage Analysis

5

Introduction

Motivation:

- Indoor layout varies significantly in different floors or buildings
- The limitation of walls (orientations, length)

Limitations:

- 1. Difficult to incorporate reflection
- 2. Simplified assumptions, such as symmetric indoor space, user locating at center, channel model.



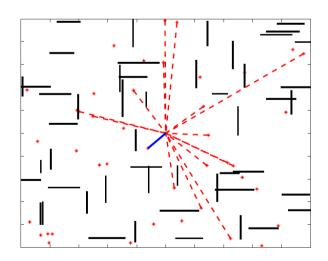
Horizon 2020 European Union funding for Research & Innovation





Indoor Coverage Analysis

System Model





Horizon 2020 European Union funding for Research & Innovation



Project Acronym: is3DMIMO 25/45 Funding Scheme: H2020 MSCA Project Coordinator: The University of Sheffield Grant Agreement No. 734798



Indoor Coverage Analysis

7

SIR for the typical user:

SIR=
$$\frac{h_0 l_{S_0}(r_0)}{\sum_{i \in \Phi/\{0\}} h_i l_{S_i}(r_i)}$$
 $\begin{cases} l_{L}(r) = a_{L} r^{-\alpha_{L}} \\ l_{N}(r) = a_{N} r^{-\alpha_{N}} \end{cases}$

Assumptions for simplicity:

Impenetrable wall blockages for mmWave signals

$$SIR = \frac{h_0 a_L r_0^{-\alpha_L}}{\sum_{i \in \Phi/\{0\}} 1_{S_i = L} h_i a_L r_0^{-\alpha_L}}$$



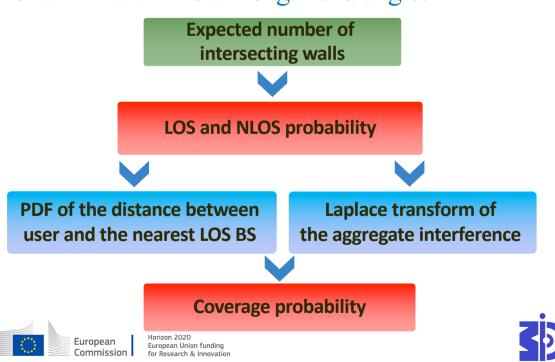
Horizon 2020 European Union funding for Research & Innovation





Indoor Coverage Analysis

For a link with known length and angle:



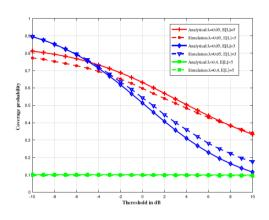
Project Acronym: is3DMIMO 26/45
Project Coordinator: The University of Sheffield

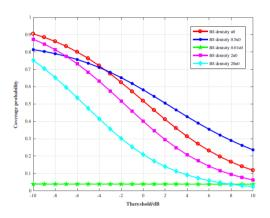


Indoor Coverage Analysis

9

Results:







Horizon 2020 European Union funding for Research & Innovation





Indoor Coverage Analysis

10

Future works to achieve task 3.1:

Task 3.1: Fundamentals of 3D MIMO small-cell networks in 3D indoor environments

Modelling and performance analysis of the indoor 3D MIMO small cells

Modelling general indoor scenario and small-cell locations in 3D

2D general indoor scenario and small-cell locations

Modelling 3D MIMO antenna pattern

Omni-directional Antenna



Horizon 2020 European Union funding for Research & Innovation 30

Project Acronym: is3DMIMO 27/45 Funding Scheme: H2020 MSCA Project Coordinator: The University of Sheffield Grant Agreement No. 734798



Conclusion

11

- We investigate the performance of indoor ultra-dense small-cell networks base on a wall blockage model.
- The analytical coverage probability is derived for the case of impenetrable wall blockages.
- Require extension to achieve goals in task 3.1



European Horizon 2020
European Union funding
COMMNISSIONS Sty OF Ship (Ship Research Ose pranty vacion of Eelectronic and Electrical Engineering



12



Thank You! & Any Questions?



30

Project Acronym: is3DMIMO 28/45 Funding Scheme: H2020 MSCA Project Coordinator: The University of Sheffield Grant Agreement No. 734798

Horizon 2020 European Union funding for Research & Innovation



Horizon 2020 European Union funding for Research & Innovation

Massive MIMO Relaying with Irregular Antenna Arrays

Bleron Klaiqi

Dept. of Electronic and Electrical Engineering, University of Sheffield, UK





FELLOW INFO & BACKGROUND

Bleron Klaiqi

- ER
- PhD student in Electronic and Electrical Engineering at the University of Sheffield, Sheffield, UK. (02/2013-11/2017)

Education

 Dipl.-Ing. (Msc) in Electrical Engineering and Information Technology, RWTH Aachen University, Germany. (12/2004)

Experience

- ER for H2020 Decade project seconded at Iquadrat, Barcelona, Spain. (02/2016-01/2017)
- Senior Software Engineer for 3G and triple RAT (2G, 3G and 4G) L1 inter-working at Intel Corporation, Nuremberg, Germany. (05/2006-11/2012)



Horizon 2020 European Union funding





Project Acronym: is3DMIMO 29/45 Funding Scheme: H2020 MSCA Project Coordinator: The University of Sheffield Grant Agreement No. 734798

FELLOW INFO & BACKGROUND

- Secondment
 - Seconded from University of Sheffield to Gapwaves, Gothenburg. (02/05/2017-30/11/2017)







Horizon 2020 European Union funding





CONTRIBUTION TO THE PROJECT

- Contribution to the WP3.
- Investigation of massive MIMO performance for irregular antenna arrays.
- Both simulation and theoretical studies are performed.
- Results to be submitted soon in an IEEE letter.



Horizon 2020 European Union funding for Research & Innovation






Project Acronym: is3DMIMO 30/45 Fur Project Coordinator: The University of Sheffield Gr

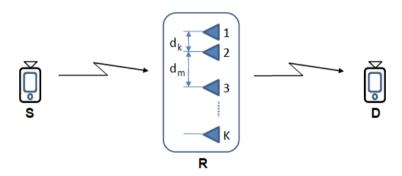
Massive MIMO Relaying

- Channel conditions may not be favourable to support direct D2D communications.
 - => use massive MIMO relays to assist the D2D communication.



Massive MIMO Relaying

Irregular antenna array, i.e., unequal inter-element distances.



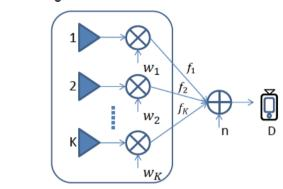
Three main activities (training, antenna selection, data transmission).

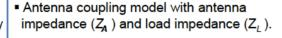


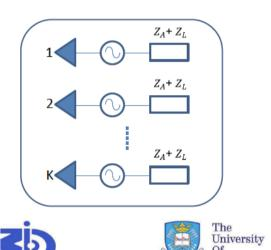
Project Acronym: is3DMIMO 31/45 Fu Project Coordinator: The University of Sheffield Gr

Massive MIMO Relaying

- We consider RX/TX beamforming and antenna coupling.
 - Optimal weights $(w_1, ..., w_K)$ are calculated to minimize transmission power and satisfy target data rate.





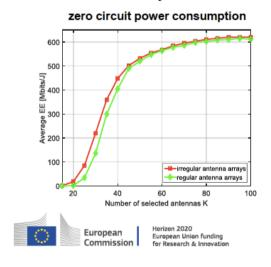


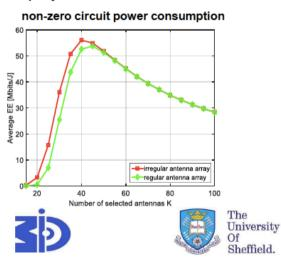
Sheffield.



Simulations results

- We investigate average energy efficiency (EE) of massive MIMO relaying under maximum transmission power constraint.
- EE gives number of successfully transmitted bits per joule (J).
- For comparison purposes also regular antenna arrays, i.e., equal inter-element distances are simulated.
- Massive MIMO relay with 100 antennas is deployed.





Project Acronym: is3DMIMO 32/45
Project Coordinator: The University of Sheffield

TRANSFER OF KNOWLEDGE/EXPERIENCE

Through ToK sessions at Gapwaves premises

- Received knowledge on antenna design.
- Received knowledge on massive MIMO.
- Provided knowledge on multi-hop D2D communications to Gapwaves staff.







EXPECTED IMPACT ON FUTURE CAREER

- Study of massive MIMO complements my knowledge on multi-hop D2D communications.
- Enables incorporation of massive MIMO in my future research for system level performance evaluation.
- Opportunity to start a new collaboration with Gapwaves for joint research project proposals and publications.
- Experience obtained in massive MIMO very useful for my current job in 5G baseband research at Huawei, Kista, Sweden.







Project Acronym: is3DMIMO 33/45 Funding Scheme: H2020 MSCA Project Coordinator: The University of Sheffield Grant Agreement No. 734798



34/45



Contents

- o Background
 - Work Description
 - MIMO, FD-MIMO & Massive MIMO
- o Ranplan Modelling
 - General MIMO Modelling
 - Massive MIMO Modelling
 - Channel Modelling
- o Ranplan Performance Simulation
 - MIMO Configuration
 - Outdoor-indoor Scenario
 - Indoor Scenario
- o Conclusions & Future Works



Project Acronym: is3DMIMO

Project Coordinator: The University of Sheffield





Background - Work Description

- o WP1: Indoor 3D MIMO channel modelling
 - Lead by HITSE with the active participation of CHALMERS, USFD, and RPN
 - Task 1.1: Indoor 3D ray launching channel simulation incorporating elevation sub-path generation (HITSZ, USFD and RPN)
 - The mechanisms of sub-path generation will be studied by mapping the positions of clusters to the sub-path parameters, through theoretical analysis and FDTD simulation. Specifically, the relationship between the elevation sub-path angular spread (and the distribution and numbers of mid-paths and sub-paths per cluster) and other channel parameters such as path length, positions and roughness of reflectors in indoor environments will be investigated. An indoor 3D MIMO channel simulation platform will be established by integrating the mechanisms of azimuth and elevation sub-path generation into the ray launching based 2D MIMO channel model.
- o WP3: Network planning and optimization for indoor 3D MIMO small cells
 - Lead by USFD with the active participation of RPN, CQUPT, CHALMERS and HITSZ
 - Task 3.2: Optimization of 3D MIMO configurations for indoor small cell APs
 - Investigating how 3D MIMO configurations (for 3D beamforming or 3D SMX) should be optimized for small-cell APs to mitigate
 inter-cell interference and to provide very high spectral efficiency in indoor environments. The spectral efficiency achievable from
 the optimized 3D MIMO configurations will be evaluated.
 - · Task 3.3: Optimization of 3D MIMO small-cell network deployment in typical indoor environments
 - Investigates the optimization of 3D MIMO small-cell network deployment in practical indoor environment. First, signal quality
 mapping for target traffic load will be performed with different 3D MIMO array antennas and AP locations, in order to reveal how
 the user experience and network performance very with different deployment. Second, small-cell APs and their 3D MIMO array
 antennas will be integrated with the building structures of certain material properties. Finally, the deployment of 3D MIMO smallcell APs in practical indoor environments will be optimized and assessed through system-level simulation and small-scale realworld deployment.



Horizon 2020 European Union funding

3



Background - MIMO and 3D MIMO

- o LTE MIMO has been in 3GPP standards since Release 8 (early 2009)
 - LTE supports many different MIMO modes (for different conditions), allows dynamic switching
 - MIMO systems can send streams to single users (SU-MIMO) or to multiple users (MU-MIMO) within the same time and
 resource block
 - LTE-Advanced (3GPP Release 10) supports 8 steams of DL MIMO
- o LTE-A Pro (Release 13; early 2016) has Full Dimension MIMO (FD-MIMO)
 - 8 Steams; 64-element antenna array; elevation added
 - Sprint asking Nokia for 64x64 FD-MIMO to use on the 2.5GHz LTE network (Lightreading)
- $\circ\quad$ 3D MIMO is a key component of 5G, currently being developed
 - Probably < 6GHz; algorithms steer nulls to other UEs (Beamforming)
 - Channel State Information calculation complexity from UE to base station (TDD is prefer)



Horizon 2020 European Union funding for Research & Innovation

4

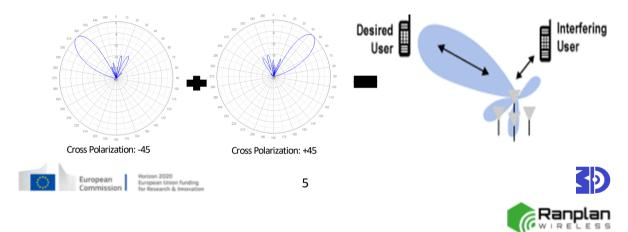


Project Acronym: is3DMIMO 35/45 Funding Scheme: H2020 MSCA
Project Coordinator: The University of Sheffield Grant Agreement No. 734798



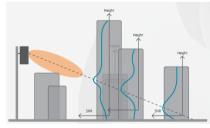
Background - 2D-MIMO

- o 2D (2-dimensional) -Beamforming is a 2D-MIMO techniques
- Beamforming is a downlink multi-antenna technique. The transmitter of a base station weights the data before transmission, forming narrow beams and aiming the energy at the target user
- o The benefits of beamforming are as follows:
 - · Increased SINR in the direction of incoming wave from the UE
 - · Increased system capacity and coverage
- o Influence on the KPI
 - · Cell average throughput
 - · Cell edge user throughput

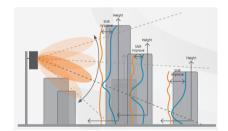


Background - 3D-MIMO

- ► AAS is a 3D-Beamforming techniques
- AAS provides electronic beam control in both the horizontal and vertical domains. This allows many spatial processing techniques to extend into the vertical domain
- ▶ Benefits: Expand capacity and coverage



2D-BF: Vertical coverage is limited



3D-BF: Coverage is extended





6





Background – 3D MIMO Benefit

o Classic Multi-User MIMO and 3D MIMO

	Classic Multi-user MIMO	3D MIMO
Antenna M, Users K	$M \approx K$	$M\gg K$
Signal Processing	Non-linear is preferred	Linear is near optimal
Duplexing Mode	Designed for FDD and TDD	Design for TDD w. reciprocity
Instantaneous Channel	Known at BS and User	Only be needed at BS
Channel Quality	Affected by frequency- selective and fast fading	Almost no channel quality variations
Variation in User Load	Scheduling needed if M <k< td=""><td>Scheduling seldom needed</td></k<>	Scheduling seldom needed
Resource Allocation	Rapid due to fading	Only on a slow time scale
Cell-edge Performance	Only good if BS cooperate	Improved by array gain of M
BS Cooperation	Highly beneficial if rapid	Only long-term coordination



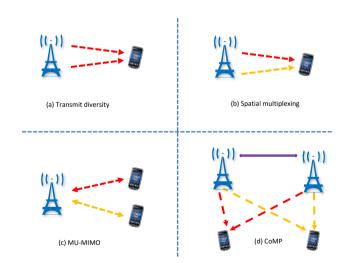


7



MIMO Modelling in Ranplan

o MIMO transmission modes supported





Horizon 2020 European Union funding for Research & Innovation

8



Project Acronym: is3DMIMO 37/45 Funding Scheme: H2020 MSCA
Project Coordinator: The University of Sheffield Grant Agreement No. 734798



Downlink & Uplink MIMO in Ranplan

Downlink MIMO

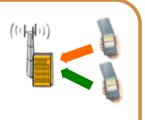
Supports Spatial Multiplexing (Close-loop and open-loop), MU-MIMO, Transmit Diversity, and



Supported antenna configuration 1x1, 2x2, 4x2, 4x4



- Support SIMO, MU-MIMO, and CoMP
- · Supported antenna configuration 1x1, 1x2, 1x4



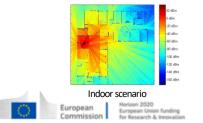


9




3D MIMO Modelling in Ranplan

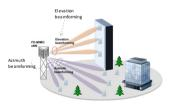
- o Multipath: consider multi-factor to generate the multipath
 - Small scale fading: delay, AoA, AOD etc.
 - Polarization: vertical, horizontal, cross
- o Beamforming:
 - · Electrical down tilting to form vertical beamforming
 - Electrical azimuth to form azimuth beamforming
 - Full dimension direction beams in the network
- o Indoor/outdoor
 - Indoor and outdoor multipath propagation
 - Outdoor to indoor or indoor to outdoor multipath propagation














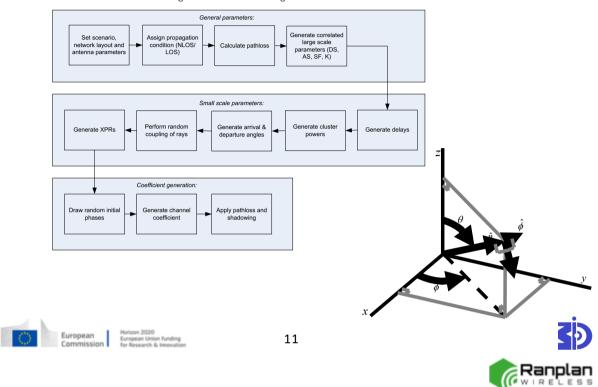


Project Acronym: is3DMIMO 38/45 Project Coordinator: The University of Sheffield



Channel Modelling in Ranplan

o General 3D MIMO modelling: Channel coefficient generation



Channel Modelling in Ranplan

 Combine the multi-path parameters and phase of each element to obtain the final MIMO channel coefficient matrix

$$H_{u,s,n}^{\text{NLOS}}(t) = \sqrt{\frac{P_n}{M}} \sum_{m=1}^{M} \begin{bmatrix} F_{rx,u,\theta} \left(\theta_{n,m,ZOA}, \phi_{n,m,AOA} \right) \\ F_{rx,u,\phi} \left(\theta_{n,m,ZOA}, \phi_{n,m,AOA} \right) \end{bmatrix}^{T} \begin{bmatrix} \exp \left(j\Phi_{n,m}^{\theta\theta}\right) & \sqrt{\kappa_{n,m}^{-1}} \exp \left(j\Phi_{n,m}^{\theta\phi}\right) \\ \sqrt{\kappa_{n,m}^{-1}} \exp \left(j\Phi_{n,m}^{\phi\theta}\right) & \exp \left(j\Phi_{n,m}^{\phi\phi}\right) \end{bmatrix} \\ \begin{bmatrix} F_{tx,s,\theta} \left(\theta_{n,m,ZOD}, \phi_{n,m,AOD} \right) \\ F_{tx,s,\phi} \left(\theta_{n,m,ZOD}, \phi_{n,m,AOD} \right) \end{bmatrix} \exp \left(\frac{j2\pi \left(\hat{r}_{rx,n,m}^{T}.\overline{d}_{rx,u}\right)}{\lambda_{0}}\right) \exp \left(\frac{j2\pi \left(\hat{r}_{tx,n,m}^{T}.\overline{d}_{tx,s}\right)}{\lambda_{0}}\right) \exp \left(\frac{j2\pi \left(\hat{r}_{tx,n,m}^{T}.\overline{d}_{tx,n,m}^{T}.\overline{d}_{tx,s}\right)}{\lambda_{0}}\right) \exp \left(\frac{j2\pi \left(\hat{r}_{tx,n,m}^{T}.\overline{d}_{tx,n,m}^{T}.\overline{d}_{tx,n,m}^{T}.\overline{d}_{tx,n,m}^{T}.\overline{d}_{tx,n,m}^{T}.\overline{d}$$

o Parameters

Parameter	Notation
LOS AOD	\$LOS AOD
LOS AOA	\$LOS AOA
LOS ZOD	0LOS ZOD
LOS ZOA	0LOS.ZOA
AOA for cluster n	Φn.AQA
AOD for cluster n	∮ n,AQD
AOA for ray m in cluster n	Фn.m.AOA
AOD for ray m in cluster n	Фrum,AQD
ZOA for cluster n	On ZOA
ZOD for cluster n	θ _{n,ZOD}
ZOA for ray m in cluster n	On m.ZOA
ZOD for ray m in cluster n	On m ZOD
Receive antenna element u field pattern in the direction of the spherical basis vector $\hat{ heta}$	Exue
Receive antenna element u field pattern in the direction of the spherical basis vector $\hat{\phi}$	Exue
Transmit antenna element s field pattern in the direction of the spherical basis vector $\hat{ heta}$	Etxae
Transmit antenna element s field pattern in the direction of the spherical basis vector $\hat{\phi}$	Exse





12

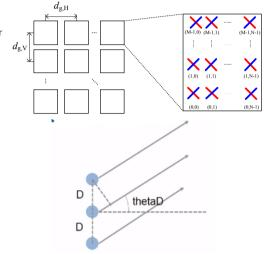


Project Acronym: is3DMIMO 39/45 Funding Scheme: H2020 MSCA
Project Coordinator: The University of Sheffield Grant Agreement No. 734798



Antenna Modelling in Ranplan

- o Design challenges
 - · Simulation speed of traditional antenna modelling is low
 - Difficult to simulate the massive antenna coupling
 - Optimal beamforming
- o Cluster-based modelling
 - Calculate the cluster: delay, angle, and power





- 。 Delay for the antenna K: K*D*sin(thetaD)/C
- $_{\circ}$ $\;$ Based on the distribution of delay, angle



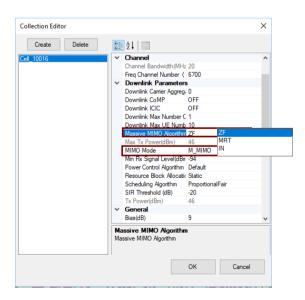


13



Performance Simulation - Configuration

- o Mode and algorithm configuration
 - Transmission mode: M_MIMO
 - 3D MIMO algorithm
 - · Zero forcing
 - · Maximum ratio transmission










Performance Simulation - Outdoor-Indoor Scenario

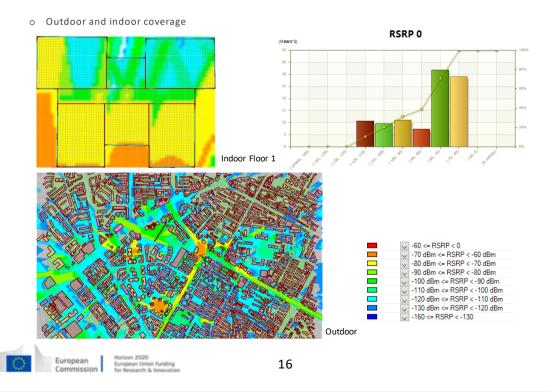
- o Outdoor-Indoor scenario with 8-storey building
 - FDD-LTE Band 22 3500MHz (20MHz Bandwidth)
 - 9 Macro cells configurated with 64 antenna each
 - 1 user per floor (Full Buffer: unlimited data rate), total 8 users
 - 2x2 MIMO CLSM/ 64x2 3D MIMO
 - Rectangular antenna array
 - MIMO schema (CLSM and Multi-User Massive MIMO)
 - · Antenna distance in MS terminal is 0.5 wavelength







3D MIMO Performance – Coverage



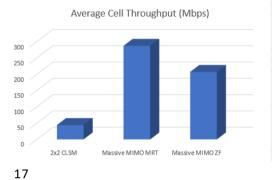
Project Acronym: is3DMIMO 41/45 Project Coordinator: The University of Sheffield

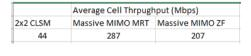


3D MIMO Performance – SINR & Throughput

- o Outdoor-Indoor scenario
 - o 2x2 MIMO scenario
 - 2x2 MIMO with CLSM
 - 。 3D MIMO scenario
 - · Zero forcing precoding algorithm
 - Maximum ratio transmission

1	Cumulat	ive disti	ibution	unctio	on of	ine us	er SINI	۲ <u>-</u>
0.9								
0.8		1						
0.7								
0.6		1						
0.5		1						
0.4		1						
0.3								
0.2					_	- 2x2 M	MIMO CL	SM
0.1					==		ive MIMO	
0	أما				_	1		
-20	-10 () 10		in dB	0	40	50	60





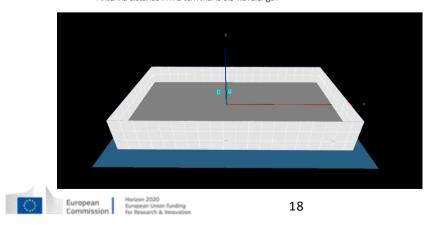


Horizon 2020 European Union funding for Research & Imposation



Performance Simulation – Indoor Scenario

- o Indoor building
 - FDD-LTE Band 7 2600MHz (20MHz Bandwidth)
 - 1 cell configurated 64 Antennas
 - 8 users (Full Buffer: unlimited data rate)
 - 2x2 MIMO / 64x2 Massive MIMO
 - Rectangular antenna array
 - MIMO schema (CLSM, Massive MIMO)
 - Antenna distance in MS terminal is 0.5 wavelength



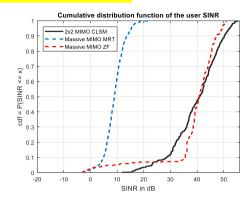


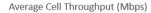
Project Acronym: is3DMIMO 42/45 Project Coordinator: The University of Sheffield

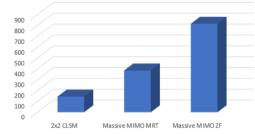


3D MIMO Performance – SINR & Throughput

- o Indoor scenario
 - o 2x2 MIMO scenario
 - · 2x2 MIMO with CLSM
 - 。 3D MIMO scenario
 - · Zero forcing precoding algorithm
 - Maximum ratio transmission











Horizon 2020 European Union funding for Research & Imposation 19



Conclusions & Future Works

- o Ranplan implements the indoor 3D channel modelling based on ray tracing
 - Record the AoA (Angle of Arrival) and AoD (Angle of Departure) of each ray in Azimuth and Elevation angle spread direction
 - Integrating the mechanisms of azimuth and elevation sub-path generation into 3D MIMO channel
- o Ranplan researches the 3D MIMO optimisation tool
 - Implement 3D MIMO antenna configuration
 - Evaluate the 3D MIMO capacity gains by 3D beamforming and 3D SMX configuration algorithms
 - Evaluate the capacity performance based on different scenarios, especially in FWA scenario, optimize the indoor network deployment
- o Future works
 - Verify and calibrate the 3D MIMO channel model based on measurement
 - Research the coverage and capacity-based optimisation configuration tool to jointly optimize the location and number of cells and 3D MIMO configuration

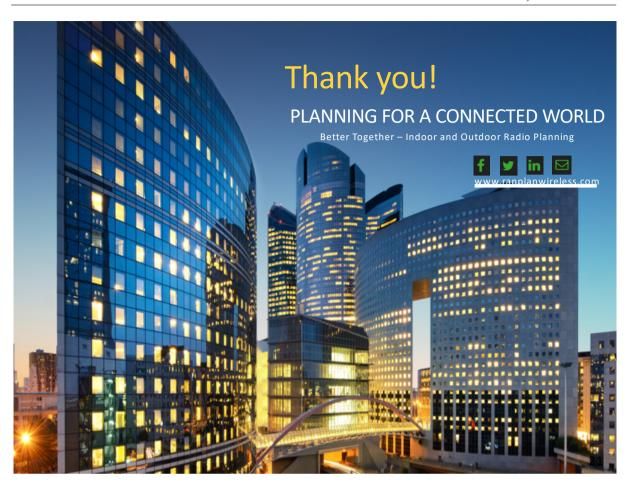


Horizon 2020 European Union funding for Research & Innovation

20



Project Acronym: is3DMIMO 43/45
Project Coordinator: The University of Sheffield



Project Acronym: is3DMIMO 44/45 Funding Scheme: H2020 MSCA Project Coordinator: The University of Sheffield Grant Agreement No. 734798

Concluding Remarks

The is3DMIMO project workshop (year 1) has been successful in providing the attendees with the ongoing work of the European Union Horizon 2020 MSCA-RISE project is3DMIMO. Based on the oral presentations given by researchers on the research & innovation work carried out within the is3DMIMO project in year 1 and through the fruitful discussions during the workshop, the project partners have been able to synchronize their research work on their corresponding work package(s) and task(s) for the project. The workshop concludes that the research work so far has been on track following the workplan in the Grant Agreement. Building on the discussions and comments from the attendees, the project partners are prepared to push the research & innovation progress up to a new level in year 2 of the project.

Project Acronym: is3DMIMO 45/45 Funding Scheme: H2020 MSCA Project Coordinator: The University of Sheffield Grant Agreement No. 734798