

## **RBF Morph Introduction**

Advanced mesh morphing for the definition of reduced order models and digital twins

Dr. Marco Evangelos Biancolini CTO and company founder RBF Morph srl





## Outline

- A short introduction to RBF Morph and Radial Basis Functions (RBF) background
- Advanced mesh morphing software solutions
- An overview of applications o Fluids
  - o Structures
  - o Digital Twins Healthcare
- Conclusions



$$s(\mathbf{x}) = \sum_{i=1}^{N} \gamma_i \cdot \varphi(\|\mathbf{x} - \mathbf{x}_{k_i}\|) + h(\mathbf{x})$$

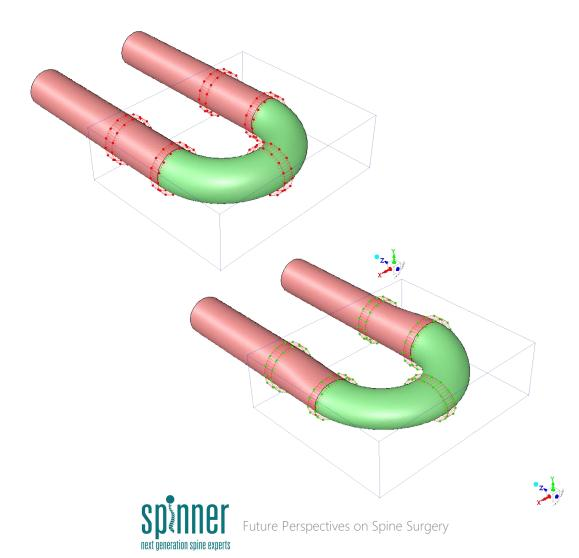


## Shape parameterization strategy

- Geometric parameterization by mesh morphing
- The principle is to take the control on a set of point and to transfer the deformation to the whole mesh
- A **new shape** of the CAE model **ready to run**

o for structural analysis in the FEA solver

o for flow analysis in the CFD solver



## **Radial Basis Functions mesh Morphing**

- We offer Radial Basis Functions (RBF) to drive mesh morphing (smoothing) from a list of source points and their displacements.
  - o Surface shape changeso Volume mesh smoothing.
- RBF are recognized to be one of the **best mathematical tool** for mesh morphing.

$$\begin{cases} s_{x}(\boldsymbol{x}) = \sum_{i=1}^{N} \gamma_{i}^{x} \varphi (\|\boldsymbol{x} - \boldsymbol{x}_{s_{i}}\|) + \beta_{1}^{x} + \beta_{2}^{x} x + \beta_{3}^{x} y + \beta_{4}^{x} z \\ s_{y}(\boldsymbol{x}) = \sum_{i=1}^{N} \gamma_{i}^{y} \varphi (\|\boldsymbol{x} - \boldsymbol{x}_{s_{i}}\|) + \beta_{1}^{y} + \beta_{2}^{y} x + \beta_{3}^{y} y + \beta_{4}^{y} z \\ s_{z}(\boldsymbol{x}) = \sum_{i=1}^{N} \gamma_{i}^{z} \varphi (\|\boldsymbol{x} - \boldsymbol{x}_{s_{i}}\|) + \beta_{1}^{z} + \beta_{2}^{z} x + \beta_{3}^{z} y + \beta_{4}^{z} z \end{cases}$$





## **Radial Basis Functions mesh Morphing**



Welcome to the World of Fast Morphing!



www.rbf-morph.com

- Main advantages o No re-meshing
  - o Can handle any kind of mesh
  - o Can be integrated in the CAE solver (FEM/CFD/FSI)
  - o Highly parallelizable
  - o Robust process
  - o The same mesh topology is preserved (adjoint/ROM)
  - o CAD morphing (iso-brep)





## Parametric CAE models

CAE models supported includes flow analysis (CFD) and structural analysis (FEM)

RBF Morph makes the CAE model parametric with respect to the shape.

Works for any size of the mesh.

Shape parameters can be steered with the optimizer of choice.

Design iteration	Conventional approach				RBF's morp	MOTORCYCLE W		
1	Geometry	Meshing	Solving		Geometry	Meshing	Solving	
2	Geometry	Meshing	Solving			hing	Solving	
3	Geometry	Meshing	Solving			Morp	Solving	
4	Geometry	Meshing	Solving			rised	Solving	
						neter		
n	Geometry	Meshing	Solving			Paran	Solving	
						_		- Aller

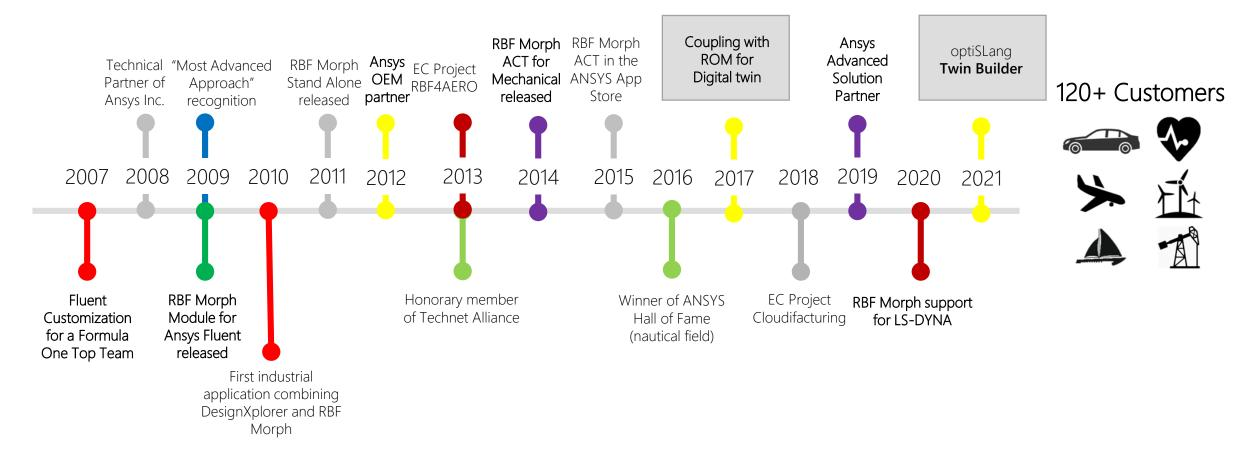


- It's **easy and fast**: shape parameters are defined in the CAE GUI. No need to iterate the CAD.
- The turnaround time of the optimization is usually **reduced by a factor five** (weeks becomes days)





## A solution based on 10+ years of experience





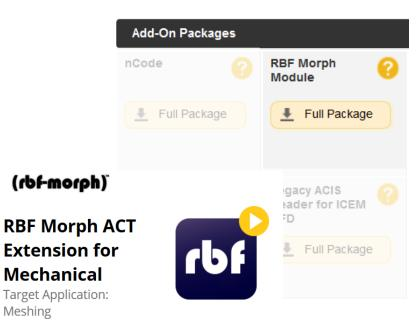
23/11/2021



## We offer Ansys integrated solutions...

### ACT Extension (FEM)

- Released in 2014
- Fully embedded in ANSYS **Mechanical** (parametric)
- Benefits of underlying geometry (or aux geo with dead meshes)
- ...WB Meshing



Fast RBF mesh morphing technology that makes the mesh shape parametric with a few clicks. Basic and hierarchical shape modifications defined in the tree. Automatic shape optimisation now included.



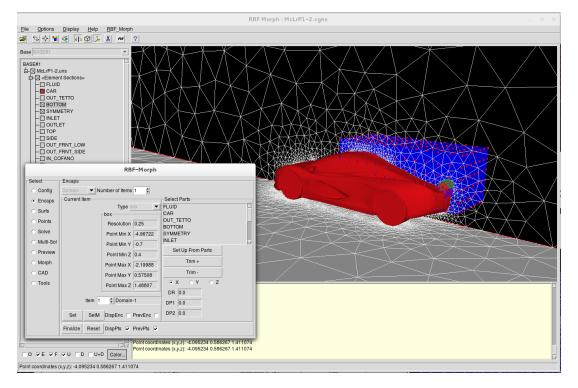
### Fluent Module (CFD)

- Released in 2009
- Fully integrated within Fluent (GUI, TUI & solving stage), Workbench and Adjoint Solver
- Multi physics features (**FSI**)



Future Perspectives on Spine Surgery

### ...and a Stand Alone software

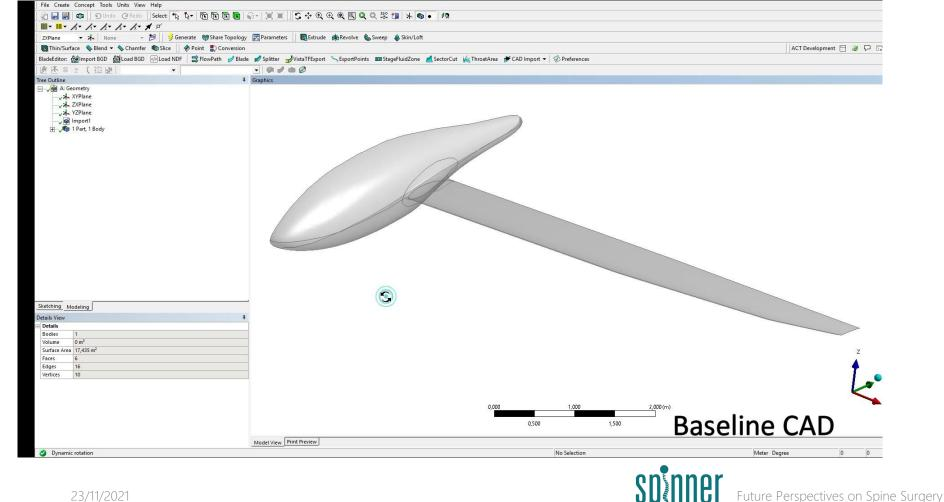


- Released in 2011
- Read in STL and CGNS file formats.
- Solver independent process that supports many mesh formats
- Scriptable via tcl





### **RBF Morph Fluent Module**




next generation spine experts

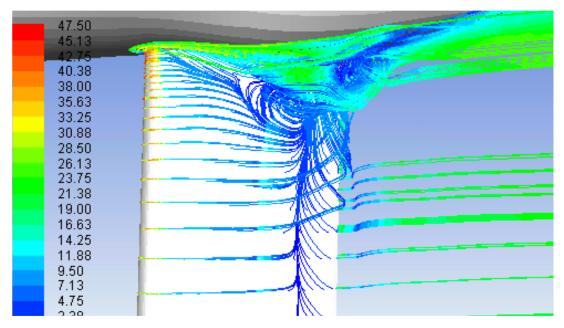


## **Glider optimization**

Original design E=14.9



### Optimal design E=20.1 (+35%)



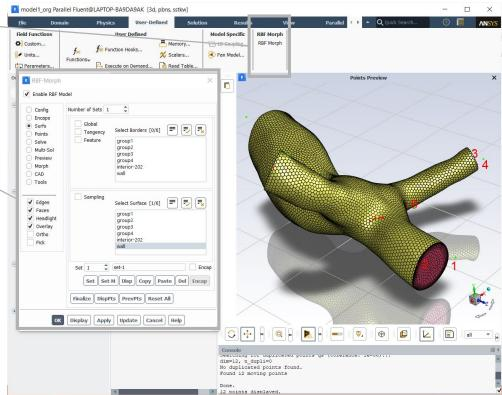


23/11/2021



## Fluent module

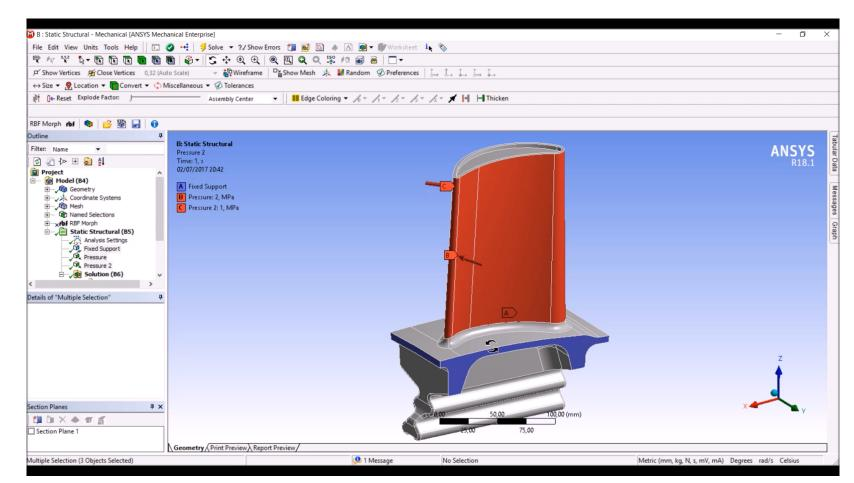
- Add on fully integrated within Fluent (GUI, TUI & solving stage), Workbench and Adjoint Solver
- Mesh-independent RBF fit used for surface mesh morphing and volume mesh smoothing
- Parallel calculation allows to morph large size models (many millions of cells) in a short time
- Management of every kind of mesh element type (tetrahedral, hexahedral, polyhedral, etc.)
- Support of the CAD re-design of the morphed surfaces
- Multi fit makes the Fluent case truly parametric (only 1 mesh is stored)
- Precision: exact nodal movement and exact feature preservation (RBF are better than FFD)







## **RBF Morph ACT Extension**

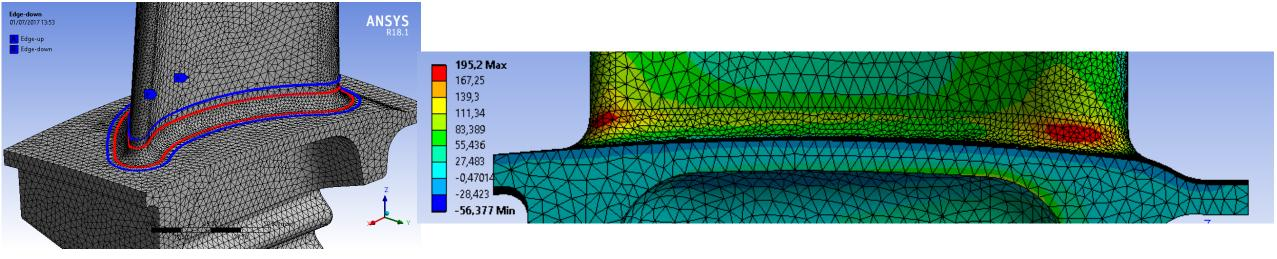




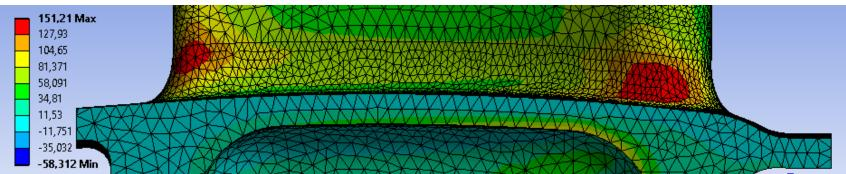


Future Perspectives on Spine Surgery

## **Blade fillet stress reduction**



• Two parameters allow to get a 22.5% stress reduction

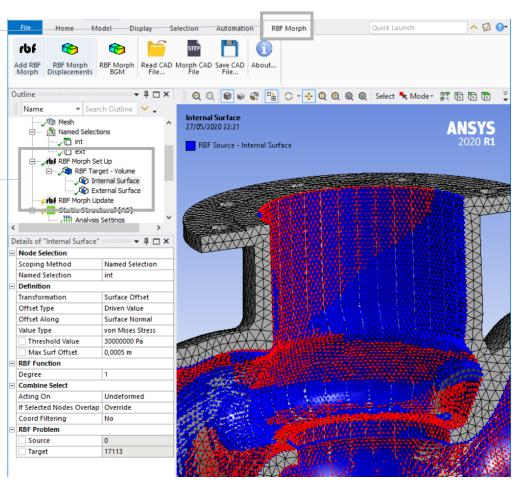






## **ACT Extension for Mechanical**

- Deeply integrated in ANSYS Mechanical: same look & feel, same interaction logic, same parameters!
- Nested in the usual Mechanical tree as an added object, shares its scoping tools for geometrical and mesh elements selections
- Written in python and xml, uses external **RBF library** (OpenMP and CUDA powered)
- Child hierarchical logic for complex morphing (two steps, three steps, ..., n steps setups)

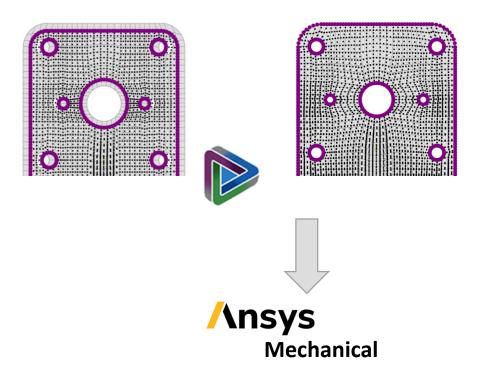






## Prototype – Space Claim module

- Combines direct modelling within Space Claim (with persistent topology) and mesh morphing
- The RBF mesh morphing project is fully automated (no UI to setup mesh morphing)
- The morphed mesh can be run in **Ansys Mechanical** (specific ACT can read in the shape)
- Remeshed mesh and morphed mesh are available for the same shape variation



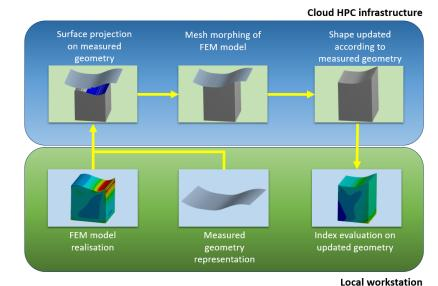


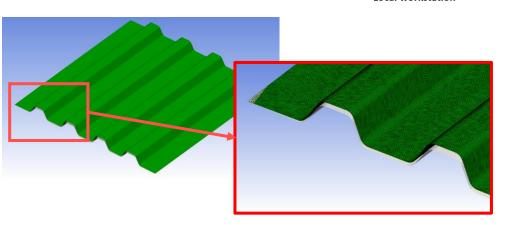




## **RBF Morph Functions Library**

- Fast implementation of the RBF problem solver in C++
- **API** to directly access RBF solver, morpher, STL surface projection and strain-stress evaluation functions
- Successfully **integrated** with existing software line (in alpha and beta testing phase)
- Successfully used in the CAE<sup>UP</sup> Project









# What can we do for flow applications?

Advanced workflows powered by RBF Morph Fluent Module





## Moving the boundaries of fluid structure interaction

Coupled FSI simulation of hearth valve **12x faster** with mesh morphing



https://youtu.be/Txd6gvkhko0



Future Perspectives on Spine Surgery

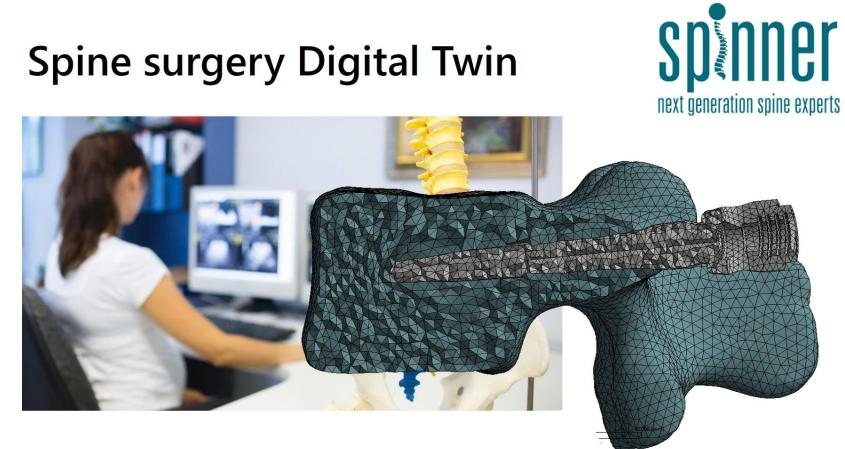
23/11/2021

# What can we do for structural applications?

Advanced workflows powered by RBF Morph ACT Extension for Mechanical











https://youtu.be/Txd6gvkhko0

23/11/2021



Future Perspectives on Spine Surgery

# What can we do for digital twins?

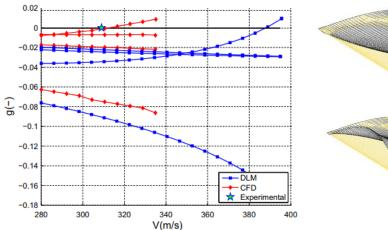
Mesh morphing allows to have shape parameters with a consistent mesh so enabling PCA, SVD and other compression techniques suitable for static and dynamic ROM generation.





## **ROM & Digital Twin**

- Active on Reduced Order modeling (ROM) since 2016<sup>1</sup>. Mesh morphing is a keyenabler of the technology.
- ROM generated for the unsteady aerodynamics by means of a modal based approach: flutter identification
- Aircraft Digital Twin

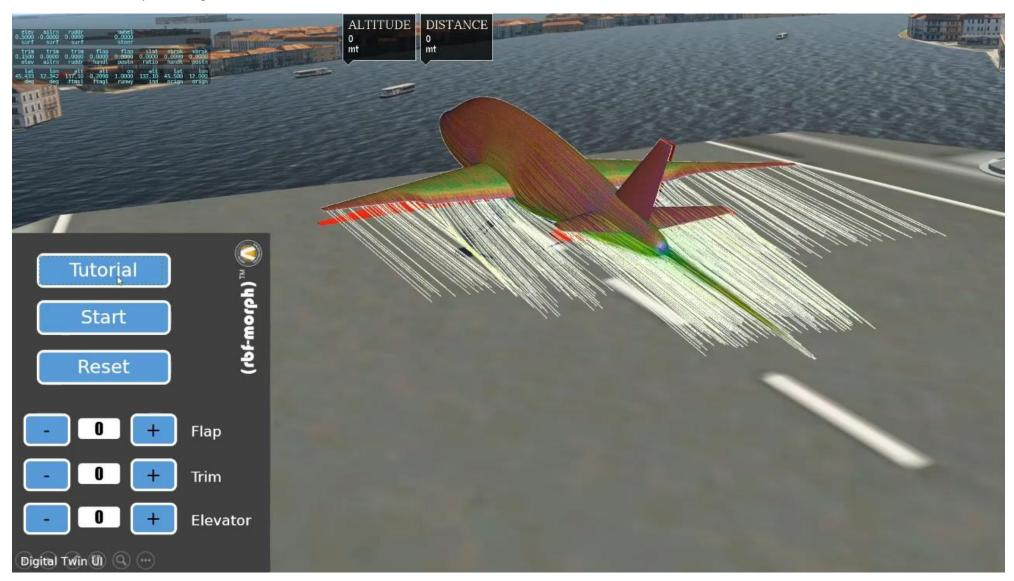


[1] Castronovo, P., Mastroddi, F., Stella, F., & Biancolini, M. E. (2016). Assessment and development of a ROM for linearized aeroelastic analyses of aerospace vehicles. CEAS Aeronautical Journal, 8(2), 353–369. https://doi.org/10.1007/s13272-017-0243-6





### https://youtu.be/YDzGC6fhf4A





23/11/2021



Future Perspectives on Spine Surgery


## **Medical Digital Twin**

#### RBF MESH MORPHING

Radial Basis Functions (**RBF**) based Mesh Morphing allows to easily and rapidly adapt exhisting meshes to new shapes.

#### INTERACTIVE SCULPTING


**Augmented Reality** environment together with **Haptic Devices** allow to use fingers to interactively modify and sculpting model surfaces.





#### FAST RESULT ACCESS WITH ROM

Thanks to ANSYS<sup>®</sup> Reduced Order Model (**ROM**) technology, CFD and CSM results on morphed models can be inspected in real time.





### **RBF4ARTIST**



Digital Twin and mesh morphing application

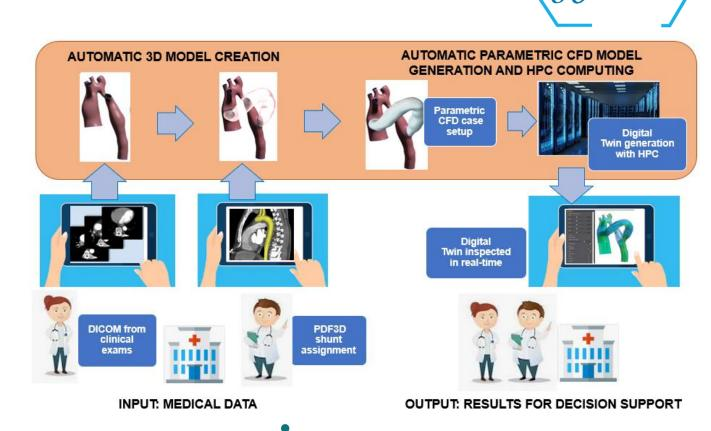






## Cloud-based HPC platform to support systemic-pulmonary shunting procedures.

- The surgeon will receive an MDT consisting of a structured set of numerical results of interest that will be real-time interactive ready to be explored.
- <u>https://www.ff4eurohpc.eu/en/experiments/</u> 2021070910512579/cloudbased hpc platfor <u>m to support systemicpulmonary shuntin</u> <u>g procedures</u>

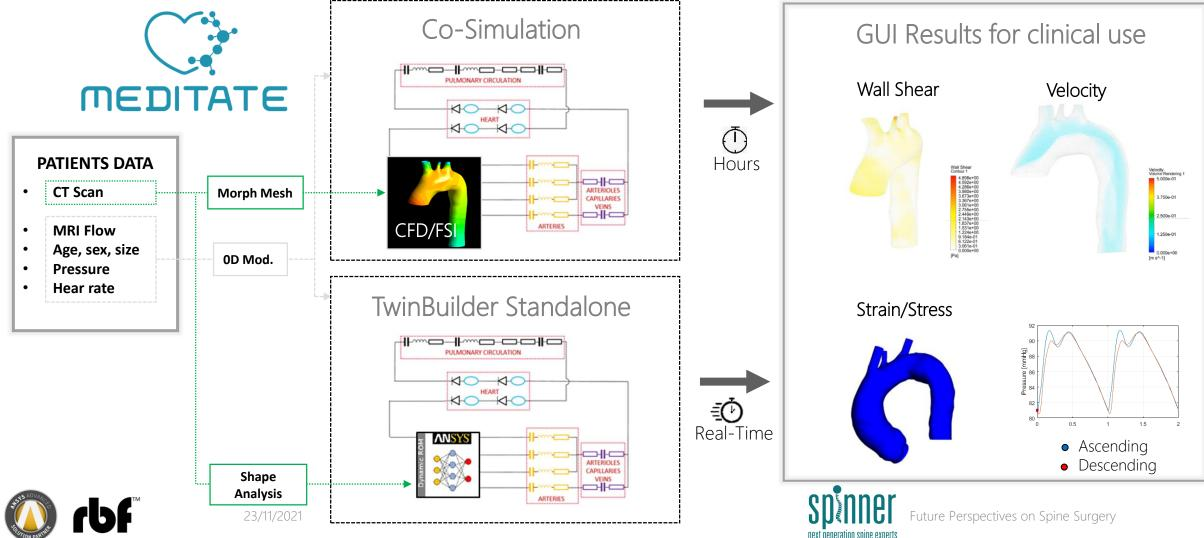




Future Perspectives on Spine Surgery

4 EuroHPC

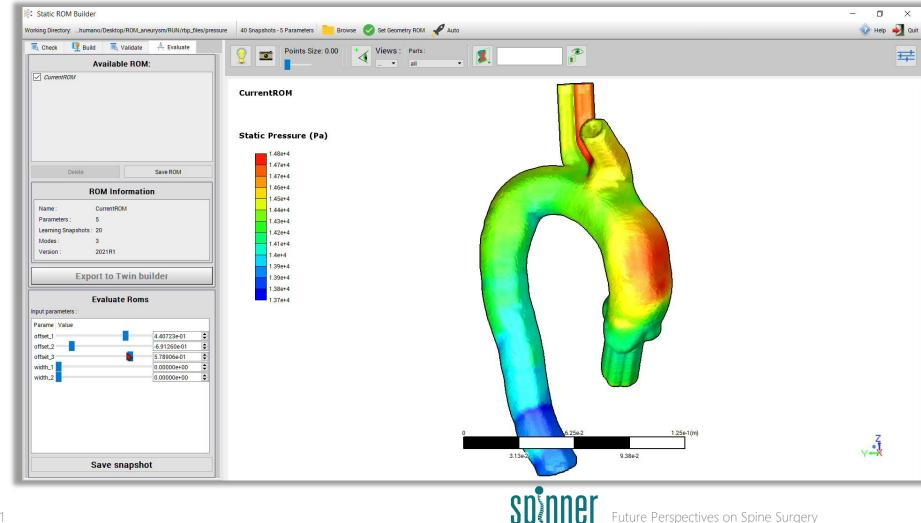
### The Medical Digital Twin for Aneurysm Prevention and Treatment



### The Medical Digital Twin for Aneurysm Prevention and Treatment

ESR01/02 – The combined use of mesh morphing, force feedback device and static/dynamic reduced-order models for achieving real-time hemodynamic solution over geometric changes

MEDITATE



next generation spine experts

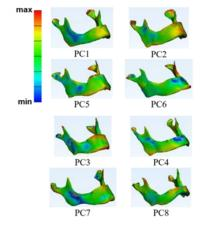
## Mandible Morphing through PCA

The morphing process has been repeated for the available set of 15 mandibles.

Nodes coordinates of iso-topological meshes have been used as **input** for the **Principal Component Analysis** (PCA), which was performed through the open source tool MorphoJ<sup>1</sup>.

First a Procrustes analysis was performed and the average shape is calculated, then the **Principal Components (PCs)** are evaluated.

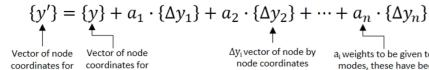




Knowing only 8 points' coordinates of the actual bone a full mandible geometry can be generated with a good level of approximation (mean error < 1 mm)

8 principal components have been selected, in order to account for 85% variability of the original set of mandibles.
So 8 anatomical landmarks have been identified for the statistical shape analysis.

PCs are used to describe whichever mandible as a **linear combination of principal modes of deformation of the 'average' mandible**, with proper weights:



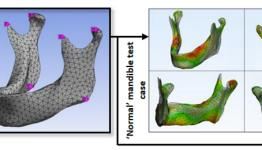
or node coordinates variations for 'i' deformation modes

a<sub>i</sub> weights to be given to deformation modes, these have been calculated thorough linear regression inside MATLAB

Average

mandible shape

(blue nodes)

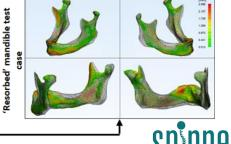


the average

mandible

the current

mandible









https://link.springer.com/c hapter/10.1007%2F978-3-030-31154-4\_2




next generation spine experts

Future Perspectives on Spine Surgery



## SPINe: Numerical and Experimental Repair strategies



https://www.designnews.com/design-hardware-software/mesh-morphing-explained





## Conclusions

- RBF Morph is an advanced mesh morphing technology based on Radial Basis Functions
- A **shape parametric** mesh is obtained. Parameters can be steered using standard optimization tools
- Strong integration in ANSYS products: module for Fluent, ACT Extension for Mechanical and a prototype for SpaceClaim
- Stand Alone version and Fast Library with API
- Consistent parametric CAE meshes are a key enabler for ROM generation
- We are supporting Healthcare Research projects.





# Many thanks for your kind attention!

marco.biancolini@rbf-morph.com



linkedin.com/company/rbf-morph



youtube.com/user/RbfMorph



