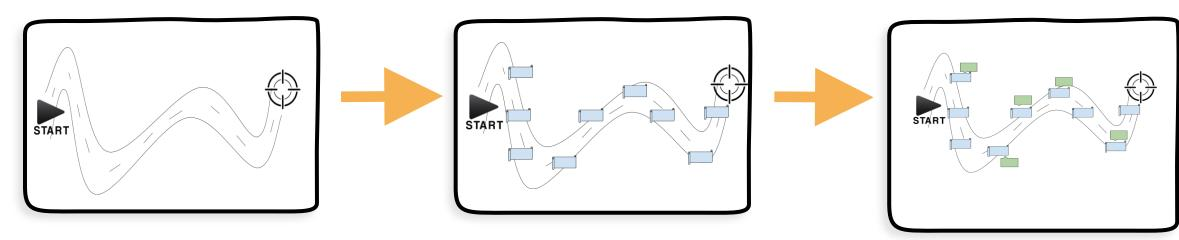


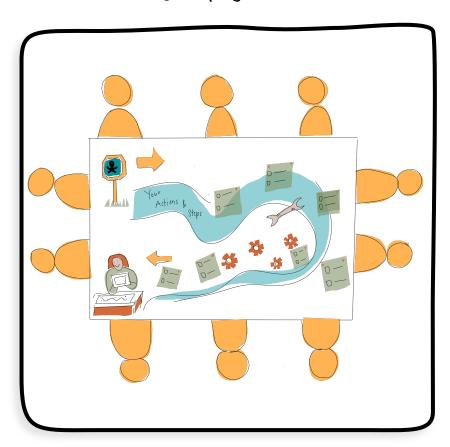
Road Journey Action Plan

Creating a Road Journey Action Plan can help you to think through how you would implement your community project idea, one step at a time. Draw out a road and use colour coded paper to represent a) actions, b) support and c) challenges.



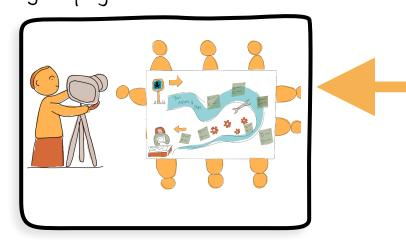
Step 1:

The starting point represents where your project is now.



Step 2:

Identify the actions or steps you will take along your journey, to implement your project idea.

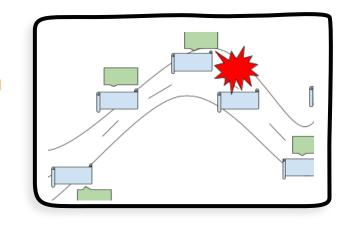


Step 5:

Take a photo of your completed road. Review and share to invite feedback from others.



Identify partners & the support you need for each step.



Step 4:

Identify the biggest challenges along the way.

